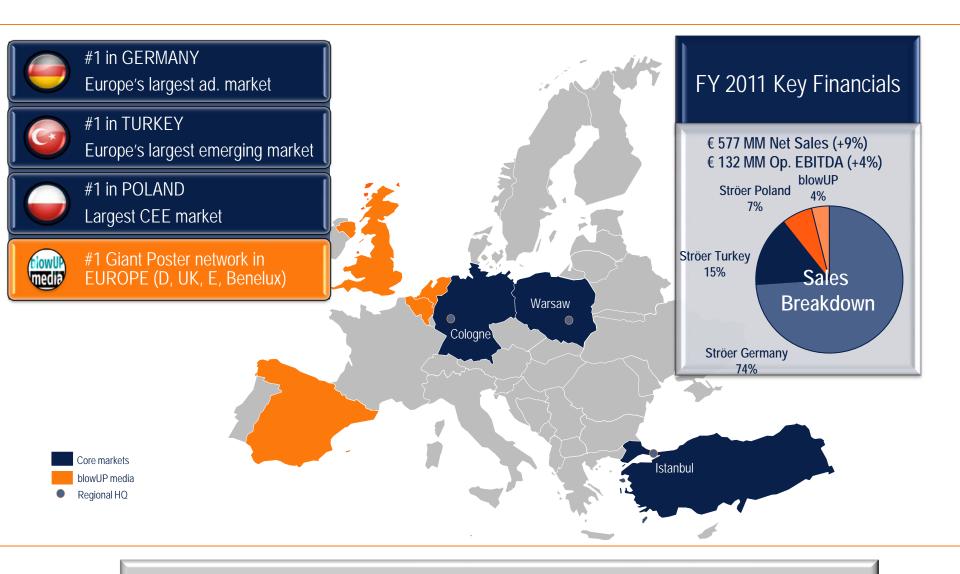
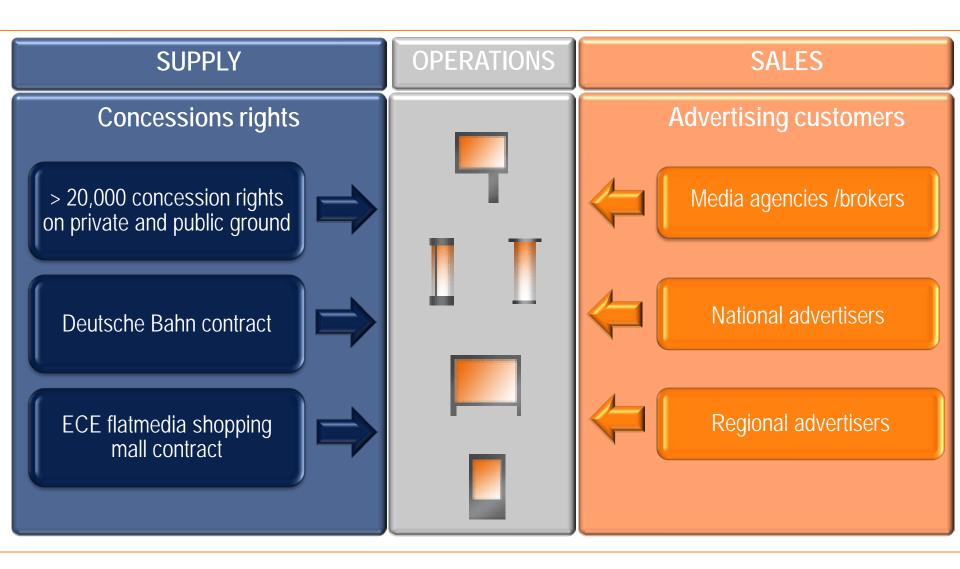


# # 1 player in underpenetrated and attractive growth markets



#### Ströer's source of business in a nutshell



# Ströer's well-diversified product portfolio - Billboards

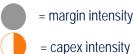




#### Billboards

2011 Revenue: €302 MM 52% share

- large ad format (> 9m²)
- located at arterial roads or in inner city areas
- premium focus
- incl. giant posters







# Ströer's well-diversified product portfolio – Street Furniture





#### Street Furniture

2011 Revenue:

€151 MM

26% share

- small ad format (~ 2m² - 4m²)
- located in city centers
- partly built-in structures (e.g. bus stops)



= margin intensity



= capex intensity





# Ströer's well-diversified product portfolio - Transport





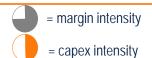
#### Transport

2011 Revenue:

€89 MM

15% share

- Ads attached to public transport vehicles
- Traditional & digital ads at transport hubs







# Megatrends driving out-of-home advertising









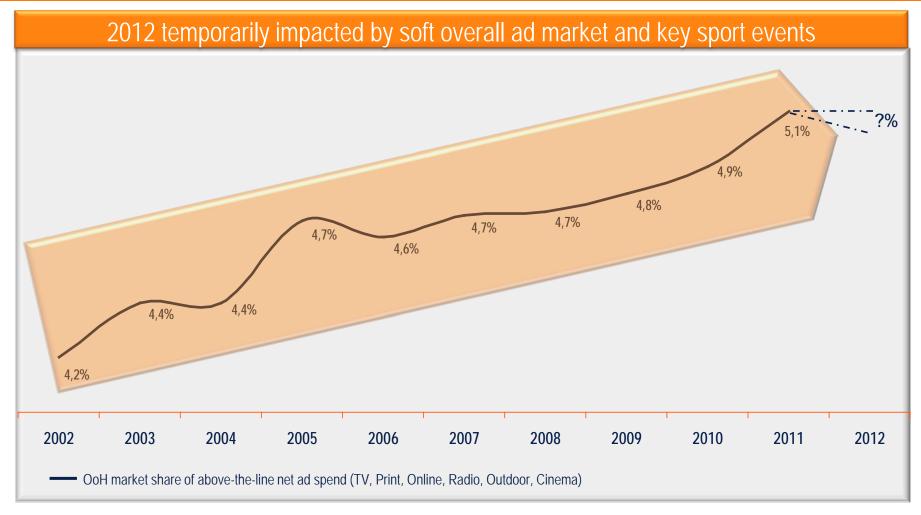






# Latest ZAW net ad market data supports long-term structural growth of OoH







# Foundation for Growth

### OC Station & OC Mall now with combined network marketing



- Some 1,200 screens in stations and malls nationwide
- Launch of marketing activities for OC Mall
- High-impact exposure for brands, impressive ad visuals
- Available in 59 shopping malls run by ECE in Germany
- Network comprises more than 1,000 flat screens and 140 Out-of-Home-Channels
- OC target group reach
- OC Station: 23 million ad media contacts per week\*
- OC Mall: 15 million ad media contacts per week\*\*
- Upgrade of infotainment broadcasts with new partners
   Tagesschau and Sky Sport







<sup>\*</sup> Based on full network capacity: 10 sec. spot during one week, population 14+, Source: ENIGMA GfK Medien- und Marketingforschung GmbH, June 2012

<sup>\*\*</sup> Based on ECE center frequency measure, Visitor Frequencies, ECE Projektmanagement G.m.b.H. & Co. KG, 2009

#### Premium billboard rollout



- ~5,000 scrolling backlit displays in 9m² format to be set up by 2015
- Focus on prime locations in major metropolitan cities
- Rising number of new locations in addition to upgrade of traditional boards
- Super-size locations with up to 3 displays in a row allowing new creative concepts
- Increasing number of customers upgrading campaigns with premium billboards



## Capacity Expansion Turkey: Installation of first Premium Billboards in Istanbul



- Start of set-up in August with currently >50 units installed.
- 300-500 units planned until end 2012
- Marketing mainly in combination with BB network to add premium feature
- Pre-marketing customer response very positive
- Mobile telco operator Avea as first pilot customer





# New long-term Group financing secured in July 2012

- Total loan package EUR 500m (EUR 275m term loan + EUR 225m revolving credit facility);
   no collateral requirement
- 5 year term until July 2017 provides stable financial foundation;
   separates any refinancing effort from potential turbulance in the financial markets 2013/2014
- Despite the improvements and more flexible loan documentation, credit margins only slightly above favorable conditions secured during 2011 amendment
- Lower interest charges going forward due to a more flexible loan structure (savings of low single digit million EUR amount from 2013)
- Targeted leverage ratio remains in comfort zone of 2.0 2.5 x
- "Club deal" syndicate consists of ten major national and international banks

## Ströer highlights 2012



- Organic rev. down (H1 -4.9%, Q2 -6.5%) due to challenging environment & single customer effect
- Increased revenues from ~1.200 OCs running at mid-single-digit million € amount in H1
- >1,500 additional BB units in marketing under new Istanbul contract & PBB installation started
- Lower H1 overheads despite increased FX rates due to first effects from cost savings program
- Op. EBITDA impacted by sales decline & Istanbul ramp-up
- H1 Group net income € 1m ahead of PY on the back of FX improvements
- Q2 net debt € 18m lower vs. Q1 2012 leading to almost unchanged leverage ratio of 2.8x
- New long-term financing with more favorable terms signed in July
- Tender prolongation and additional win of street furniture business in Ingolstadt

# \* \* \* \*

# Group financials at a glance: Lower top and bottom line in challenging market environment

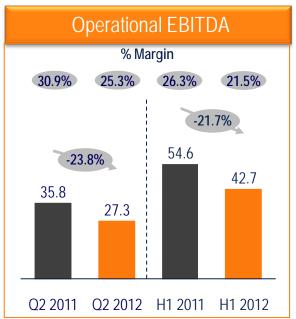
€MM	H1 2012	H1 2011	Change
Revenue	267.4	282.3	-5.3%
Organic growth (1)	-4.9%	7.3%	
Operational EBITDA	40.8	59.8	-31.8%
Net adjusted income (2)	2.9	16.5	-82.3%
Investments (3)	20.5	22.5	-8.8%
Free cash flow (4)	-12.1	1.7	n.d.
	30.06.2012	30.06.2011	Change
Net debt (5)	314.0	319.3	-1.7%
Leverage ratio	2.8x	2.4x	+17.3%

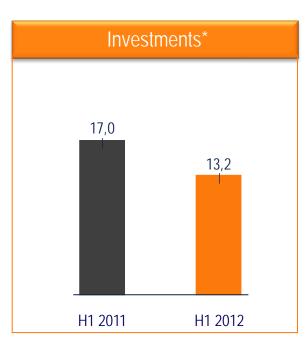
# Ströer Germany: Revenues down due to reduced national campaigning & single customer effect



€ MM







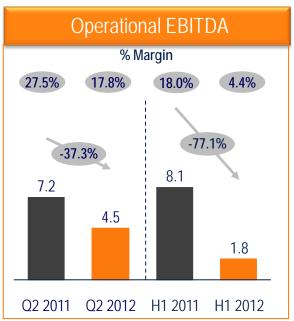
- Underlying H1 organic revenue growth excluding temporarily inactive Telco account just -0.8%
- H1 revenue from ~1.200 Out-of-Home Channels at mid-single-digit million € amount
- Op. EBITDA margin impacted by lower share of high margin products (fewer national campaigns)

# Ströer Turkey: Istanbul ramp-up leads to temporary decline in profitability



€ MM







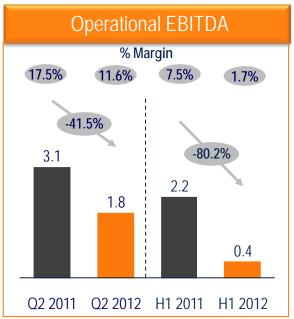
- H1 organic rev. growth w/o effect from terminated low margin sales contract in Q4 11 runs at +0,6%
- Margins affected by incremental Istanbul BB fixed rents and underlying rent inflation adjustments
- Capex increase reflects capacity uplift program in Istanbul (>2000 incremental BB/PBB units)

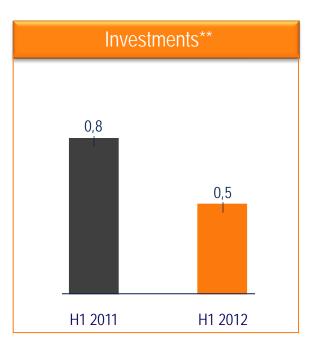
<sup>\*</sup> Cash paid for investments in PPE and intangible assets

# Ströer Rest of Europe\*: Unfavourable ad activity affecting both Poland and Giant Posters

€ MM







- blowUP top- and bottom line down on grounds of fewer international cross-country campaigns
- Cost improvement measures leading to margin uplift in Poland
- Adverse impact from Euro championship in PL

<sup>\*</sup> blowUP Media Group and Ströer Poland

<sup>\*\*</sup> Cash paid for investments in PPE and intangible assets

### Strategic response to current environment



Cost savings program initiated in Q2 with mid-single-digit million Euro effect in 2012 to achieve flat overheads yoy



Expected improvements in product mix leading to a better drop-through ratio in H2 compared to H1



New business initiative for H2 with focus on national accounts and digital operations



Extending regional sales coverage through development of new distribution channels



Increased utilization of Istanbul BB concession by reaping benefits from installation of 500 incremental PBB



Capex spending 2012 reduced from initially € 50-60m to around € 45m without sacrificing growth initiatives

Currently, we are not forecasting any macro or media market improvement in the third quarter of this year. Out-of-home advertising markets will continue to be affected by the uncertainty on the financial markets and temporary shifts in advertising budgets due to the Olympics. As a result, we expect the Group organic revenue growth rate in Q3 to be similar to that in the second quarter of this year.



out of home media

### Disclaimer

This presentation contains "forward looking statements" regarding Ströer Out-of-Home Media AG ("Ströer") or Ströer Group, including opinions, estimates and projections regarding Ströer 's or Ströer Group's financial position, business strategy, plans and objectives of management and future operations. Such forward looking statements involve known and unknown risks, uncertainties and other important factors that could cause the actual results, performance or achievements of Ströer or Ströer Group to be materially different from future results, performance or achievements expressed or implied by such forward looking statements. These forward looking statements speak only as of the date of this presentation and are based on numerous assumptions which may or may not prove to be correct. No representation or warranty, express or implied, is made by Ströer with respect to the fairness, completeness, correctness, reasonableness or accuracy of any information and opinions contained herein. The information in this presentation is subject to change without notice, it may be incomplete or condensed, and it may not contain all material information concerning Ströer or Ströer Group. Ströer undertakes no obligation to publicly update or revise any forward looking statements or other information stated herein, whether as a result of new information, future events or otherwise.