

Introduction to AUTO1



Disclaimer IMPORTANT NOTICE

For the purposes of this notice, "Presentation" means this document, its contents or any part of it. This Presentation does not, and is not intended to, constitute or form part of, and should not be construed as, an offer to sell, or a solicitation of an offer to purchase, subscribe for or otherwise acquire, any part of it form the basis of or be relied upon in connection with or act as any inducement to enter into any contract or commitment or investment decision whatsoever. This Presentation is neither an advertisement nor a prospectus and should not be relied upon in making any investment decision to purchase, subscribe for or otherwise acquire any securities.

- The information and opinions contained in this Presentation are provided as at the date of this Presentation, are subject to change without notice and do not purport to contain all information that may be required to evaluate AUTO1 Group SE. AUTO1 Group SE undertakes no obligation to update or revise this Presentation. No reliance may or should be placed for any purpose whatsoever on the information contained in this Presentation, or any other information discussed verbally, or on its completeness, accuracy or fairness.
- The information in this Presentation is of preliminary and abbreviated nature and may be subject to updating, revision and amendment, and such information may change materially. Neither AUTO1 Group SE nor any of its directors, officers, employees, agents or affiliates undertakes or is under any duty to update this Presentation or to correct any inaccuracies in any such information which may become apparent or to provide any additional information.
- The Presentation and discussion contain forward looking statements, other estimates, opinions and projections with respect to anticipated future performance of AUTO1 Group SE ("forward-looking statements"). By their nature, forward-looking statements involve significant risks and uncertainties, because they relate to events and depend on circumstances that may or may not occur in the future. forward-looking statements should not be read as guarantees of future performance or results and will not necessarily be accurate indications of whether or not such results will be achieved. Similarly, past performance should not be taken as an indication of future results, and nor representation or warranty, express or implied, is made regarding future performance. The development of AUTO1 Group SE's prospects, growth, strategies, the industry in which it operates, and the effect of acquisitions on AUTO1 Group SE may differ materially from those made in or suggested by the forward-looking statements contained in this Presentation or past performance. In addition, even if the development of AUTO1 Group SEs prospects, growth, strategies and the industry in which it operates are consistent with the forward-looking statements contained in this Presentation or past performance, those developments may not be indicative of AUTO1 Group SE results, liquidity or financial position or of results or developments in subsequent periods not covered by this Presentation. Any forward-looking statements only speak as at the date of this Presentation is provided to the recipient and it is up to the recipient to make its own assessment of the validity of any forward-looking statements and assumptions. No liability whatsoever is accepted by AUTO1 Group SE in respect of the achievement of such forward-looking statements and assumptions.





A Data-Driven Platform to Maximize Value for Merchants and Customers in the Used Car Market







AUTO1 is Positioned for Growth and Market Leadership



Vast Market Opportunity in a Fragmented, Traditional Market



Innovative Technology Platform Leveraging Strong Brands



Massive **Autohero Opportunity** Supported by the Existing Platform



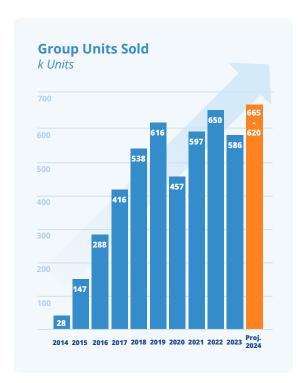
Margin Expansion Potential Through Embedded Digital Financing Solutions

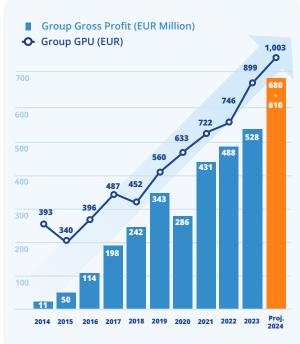


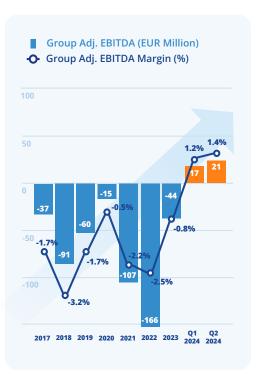
Uniquely Operationally Scaleable to Gain Market Share for Years to Come



Strong Execution Since Inception









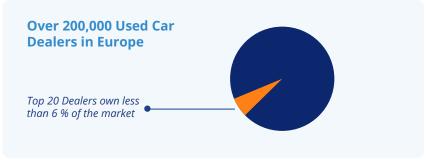
The European Used Car Market



The European Used Car Market is a Massive, Fragmented and Growing Market Still Catching up from Pandemic After-Effects







¹Consolidated Used Car Transactions of following markets: DE, FR, IT, ES, NL, BE, AT, SE, PT, PL, FI, DK, SK, CZ, EE, LT, LV, HR, RO, HU, BG, UA, GR (where Auto1 Group is present)

²Auto1 Group Price Index shows the monthly evolution of used car prices across Europe and is published on a monthly basis with a reference index of 100 for the year 2015

²Used Car Market Size and Dealer Statistic Comprises EU27 and Norway, Switzerland, Ukraine, Albania, Bosnia and Herzegovina, North Macedonia, Republic of Moldova (excluding Bulgaria, Iceland, Cyprus, Malta)



Intransparency, Capital Intensity and Complex Logistics Have Historically Inhibited Scale and Led to Bad Customer Experiences





Industry Characteristics have Resulted in a Fragmented and Localized Used Car Ecosystem





A Unique Platform Leveraging Strong Brands



AUTO1's Integrated Platform Combines Pricing, Operational Processes and Capital to Achieve Long-term Scalable Growth



Pricing Data

4.2 Mn.
Cars Traded since Inception

90 SeC to 1st Price
With Al driven Online
Valuation
87% Al-Pricing Share



Instant Inventory

30k Dealer Cars
16k Retail Cars

Lowest Cost of Capital And Scalable Balance Sheet Management



Scalable Operations

465+ Branches
100+ Logistic Hubs

3 Strong Brands
wirkaufendeinauto.de AUTOHERO



Financing Solutions

<5min

To Complete Financed Order

Integrated
Software, Payments
& Re-Financing

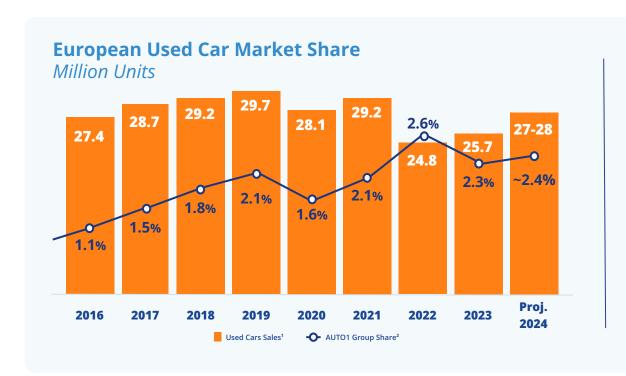


We Leverage our Unique Vertical Integration to Create the Best Customer & Dealer Solutions





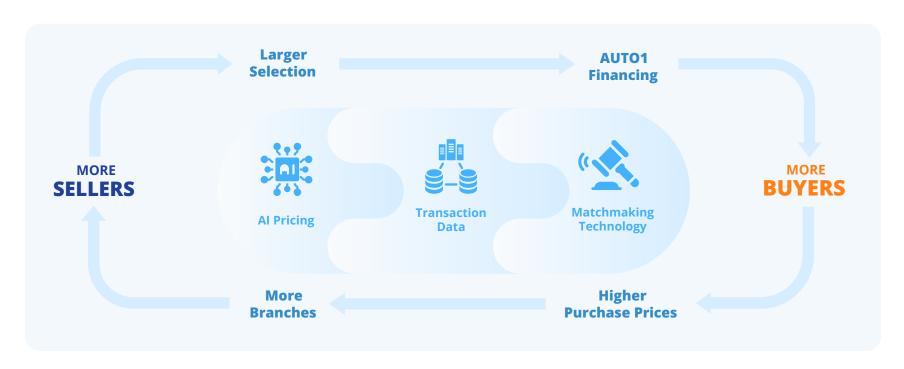
Achieving Consistent Market Share Gains Over Time



- Consistent Market Share Gains in Normalized Market Environment
- Balance Sheet
 Management Plays
 Defensively in
 Volatile Times



Our Data and Technology Create a Virtuous Flywheel to Continue Market Share Gains





Our Products Deliver a Best-in-Class Customer Solution



465

Seconds to

Wirkaufendeinauto.de Offers a Seamless, Fast, and Transparent Car Selling Experience for Private Customers

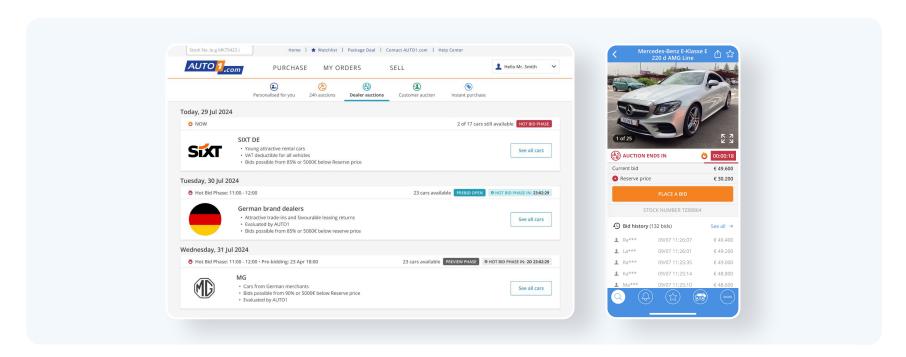




Erstzulassung
Erstzulassung auswählen




Our Remarketing Platform Provides a Unique Pan-European Inventory Sales Solution for Dealers and Corporates





AUTO1.com, our Sales Platform, Enables Car Dealers to Conveniently Access the Broadest Car Selection





Merchant Financing Empowers Partner Dealers and Enables Mutual Growth

- Reimagined inventory financing to make it the most simple, convenient and transparent solution for dealers
 - Seamless registration: no action needed from dealers
 - One-click financing
 - 100% financing
 - · No upfront cash needed
 - Immediate car availability for pick-up / delivery
- Growth capital for dealers to grow with AUTO1
 - EUR 200 million refinancing facility to support up to EUR 250 million of AUTO1 Financing
- Available in Germany, France, Spain and Austria



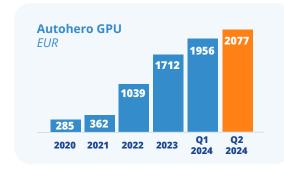


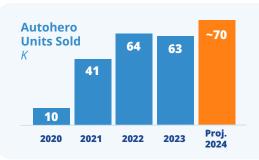
>30 %
Return on Equity*

To Consumers - Consumer Selling



Autohero is Built for Market Leadership Across Europe, with Strong Brand Recognition from an Unparalleled Consumer Car Buying Experience









In-House Refurbishment & Fulfillment are Key Drivers for Product Quality & Customer Satisfaction




- Full in-house car refurbishment ensuring standard car quality & scalability
- 10 refurbishment center throughout all markets with yearly nominal capacity of 179,900 cars



- Offering full in-house last-mile delivery with branded 'Glass Trucks'
- 220 Glass Trucks operationally throughout all markets
- 3-Day Express Delivery available in selected regions



Scaling In-house Used Car Financing in Autohero is a Huge Adjacent Business Opportunity For Us to Grow Profitably



- Offering Fully Integrated & Individual In-House Financing to German & Austrian Customers
- Highest Security and Risk Standards through Algorithmic Credit Scoring & Underwriting (incl. PSD2 integration)







^{*}Expected return on equity for current new loan production, initial financing via existing Warehouse facility and assuming re-financing at similar terms to current ABS in July 2025. Opex and credit charges based on current run rates



European Scale, Proprietary Technology and Further Density will Drive Autohero Unit Economics

Our Ass	sets	Margin Advantage	Technology Advantage		
A	Widest Immediately Available Inventory	Central Management of Local Pricing	Largest Used Car Data Set Lead to Superior Inventory System		
****	Pan-European Purchasing	Arbitrage across Countries	Auto-Pricing Algorithms		
<u></u>	Standardized Refurbishment	Economies of Scale	Recondition Efficiencies with Al-driven Damage Detection		
	E-Commerce Purchase Experience	Long-term Marketing Efficiency	Recommendation Algorithms		
= 111	Logistics & Fulfillment	Scale and Density Economies	Logistics Network Optimization		
4	Financing Solutions	Lowest Cost of Capital	Automated Scorecard & Underwriting Technology		
8	Trusted Brand	Efficient Organic Growth	Personalized Advertisement		



Our Integrated Platform, Addressing a Huge TAM, will enable Growth for Years to Come

Grow Supply

- ✓ More Branches
- ✓ Improved Pricing

Grow Demand

- ✓ Expand Merchant Financing
- ✓ Product Investments

Grow Network

- ✓ Faster Logistics
- ✓ Localization
- ✓ Higher ASPs
- Expand Consumer Financing
- Further Product Improvements

Autohero Profitability

- ✓ Operational Scalability
- ✓ Limited Balance Sheet Constraints

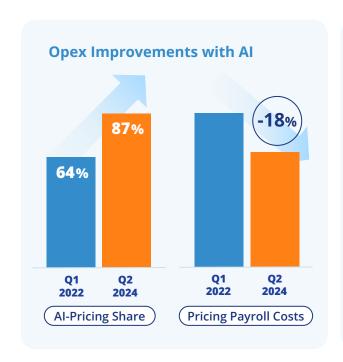
Multiply

New Products

Our Long Term Ambition Is to Facilitate 10%+ of All European Used Car Transactions



Elevating Efficiency and Customer Satisfaction with Our Unique Al-Driven Digital Infrastructure



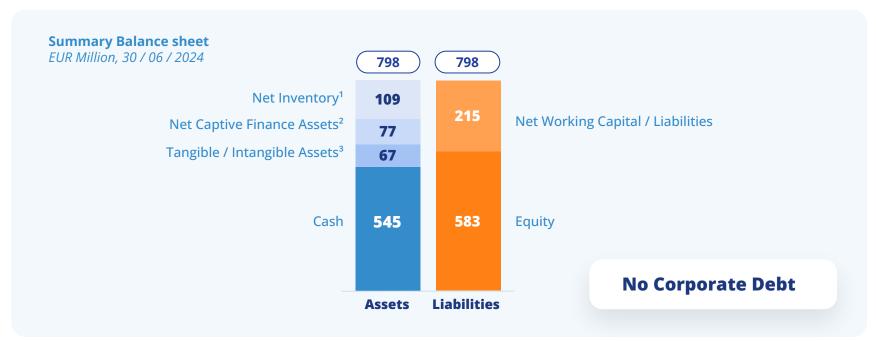
Further Current Al-driven Developments

- Recommendation Algorithms
- Damage Detection
- Logistics Planning
- Customer Contact Centers
- Credit Underwriting
- Backoffice Activities





Our Efficient Balance Sheet With no Corporate Debt can Finance our Long-term Growth Plans



¹ Net Inventory equals Inventory Assets less non-recourse ABS funding against cars in inventory

² Net Captive Finance Assets equals Receivables for Consumer and Merchant Finance less non-recourse ABS funding against these receivables

³ Tangible / Intangible Assets are net off lease liabilities against these assets



On Track for our Long-Term Margin Targets expressed at IPO

	2019	2020	2021	2022	2023	Q2 2024	Mid-Term Guidance	Long-Term Target
Revenue (€m)	3,476	2,830	4,775	6,534	5,463	1,518		
GPU (€)	556	625	722	746	899	1,041		
Merchant GPU (€)	559	633	749	714	801	918	800-900	
Retail GPU (€)	254	285	362	1,039	1,712	2,077		3,000
Gross Margin	9.9%	10.1%	9.0%	7.5%	9.7%	11.4%		12-15%
Payroll & Other Operating Costs	6.8%	6.7%	5.8%	5.8%	6.5%	6.2%		3-5%
Marketing Costs	3.5%	2.8%	4.3%	3.0%	2.5%	2.4%		1-2%
Internal Logistics Costs	1.3%	1.2%	1.2%	1.2%	1.4%	1.5%		1.5%
Adjusted EBITDA Margin	(1.7%)	(0.5%)	(2.2%)	(2.5%)	(0.8%)	1.4%		5-9%

^{*} Note: Margin and cost figures in percentage of revenue. Long-term guidance assumes 2-2.5mn cars sold per annum.



A Unique and Highly Compelling Investment Story



Vast Market Opportunity in a Fragmented, Traditional Market



Innovative Technology Platform Leveraging Strong Brands



Massive **Autohero Opportunity** Supported by the Existing Platform



Margin Expansion Potential Through Embedded Digital **Financing Solutions**



Uniquely Operationally Scaleable to **Gain Market Share** for Years to Come