
cewe group

CEWECompany Presentation



Financial schedule

(insofar as already scheduled)

09.01.2025 ODDO BHF Forum 2025, Lyon

21.01.2025 GCC 2025, Frankfurt

Feb 2025 Preliminary figures for 2024

27.03.2025 CEWE Annual Press and Analyst Conference 2025

27.03.2025 Publication Annual Report 2024

15.05.2025 Publication of Q1 2025 Interim Statement

04.06.2025 CEWE Annual General Meeting 2025, Weser-Ems-Halle Oldenburg

Contents

Introduction	4-17
Equity Story	19-41
Sustainability	43-46
Share	48-52
Details Photofinishing	54-88
Results 2023	90-107
Results Q1-3 2024	109-133



The CEWE-Group

EUROPE'S LEADING PHOTO SERVICE AND ONLINE PRINTING PROVIDER

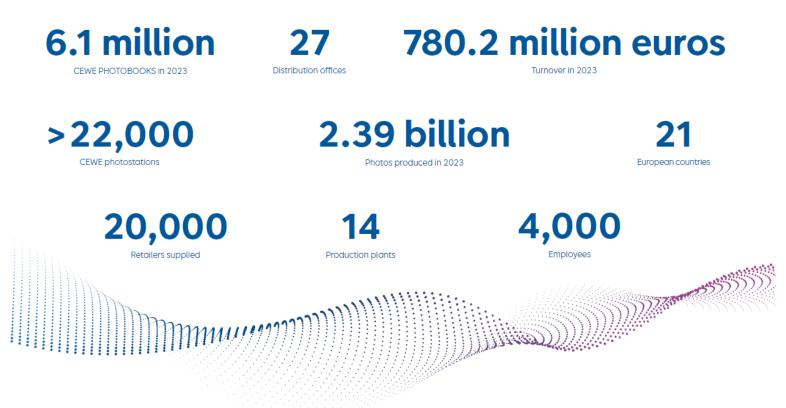
From its beginnings in 1912, CEWE has established itself as the first choice as a photo service for anyone looking to make more of their photos. The company's CEWE PHOTOBOOK in particular stands for this, with multiple awards and significantly more than six million copies sold every year. Customers can obtain further personalised photo products through the brands CEWE, WhiteWall and Cheerz, for instance – and from many leading European retailers. These brand worlds inspire customers to produce a wide range of creative designs with their personal photos, and customers entrust the company with more than 2.3 billion photos every year.

In addition, for the still young online printing market the CEWE Group has established a highly efficient production system for printed advertising media and business stationery. Billions of quality printing products reliably reach their customers via the distribution platforms SAXOPRINT, LASERLINE and viaprinto every year.

The CEWE Group is committed to a sustainable corporate management philosophy which is also supported by the Neumullers, the company's founding family and anchor investor, and has been recognised with multiple awards: for its long-term business focus; its fair, partnership-based relationships with customers, employees and suppliers; and for assuming social responsibility while pursuing an environmentally friendly approach and conserving resources.

The CEWE Group is present in more than 21 countries, with 4,000 employees, and a turnover of 780.2 million euros in 2023. The CEWE share is listed in the SDAX index.

Key Indicators CEWE-Group



3 Business Segments

	2023 Turnover in m€	Brands	Sites	
Commercial Online-Print	780.2* 92.2	SAXOPRINT : I LASERLINE	1 Printing company	
Photofinishing	658.8	Cewe □whitewall pixum DeinDesign. Cheerz	13 Photo labs	
Retail	31.3	Cewe Cewe FOTOLAB Cewe Wille	101 Photo retail shops	

cewe group

Photofinishing







DeinDesign.

Cheerz

Retail









CEWE FOTOJOKER




Commercial Online-Print

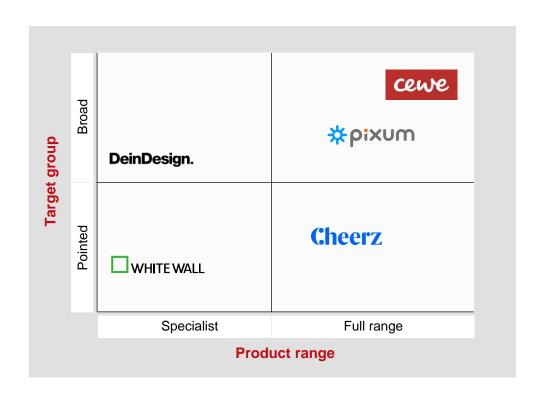









House of Brands: Differentiation by target group, product range and geographical focus





Retail Partners in Europe





- CEWE reaches consumers through strong retail brands
- Retail partners invest in distribution and marketing
- Retail sales channels with online retailers and system partners

cewe group

20,000 retail partners in Europe









Partner 1990 since 617 Stores





Partner 1979 since 4,500 Stores



Partner 1991 since 1,135 Stores



Partner 1997 since 735 Stores





Partner 2004 since 860 Stores



Partner 1995 since 966 Stores

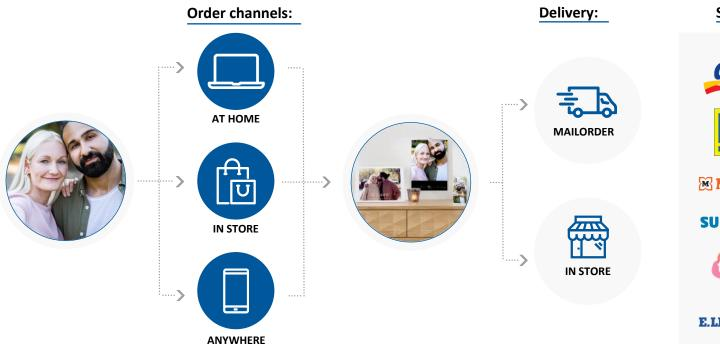


Partner 1986 since 600 Stores



Partner 1999 since 500 Stores

Success Factor: CEWE's omni-channel solution



Strong Retail Partners:



... and many more

CEWE products: An extensive range of premium products



PRODUCT RANGE

- **CEWE PHOTOBOOK**
- Prints
- Wall Art
- Calendars
- Cards
- Phone cases
- Photo gifts

» CEWE offers a 100% satisfaction guarantee on all products

Market Leader



cewe group

INSPIRING PEOPLE...

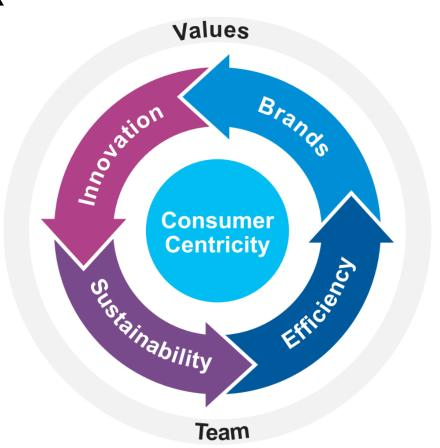
...to create and share personalised photo and print products of the highest quality.

WE ACHIEVE...

...this by providing an outstanding user experience along the entire customer journey. Innovation is the key to success. This is how we stay ahead and build our position as the undisputed market leader.

Strategic Outlook

Our principles

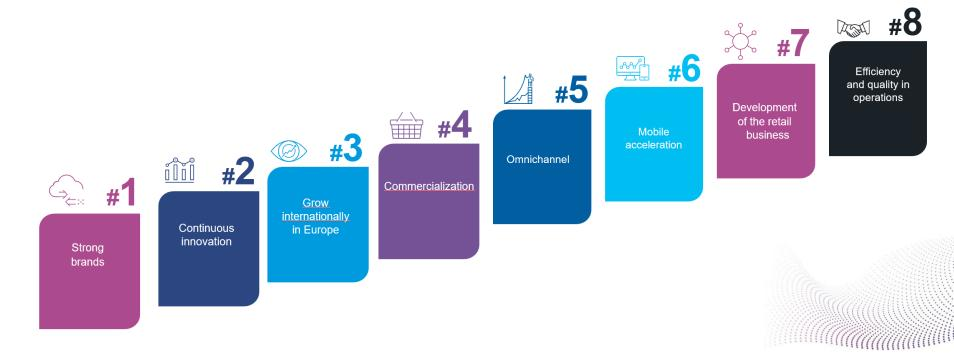


cewe group

Strategic Priorities

Photofinishing



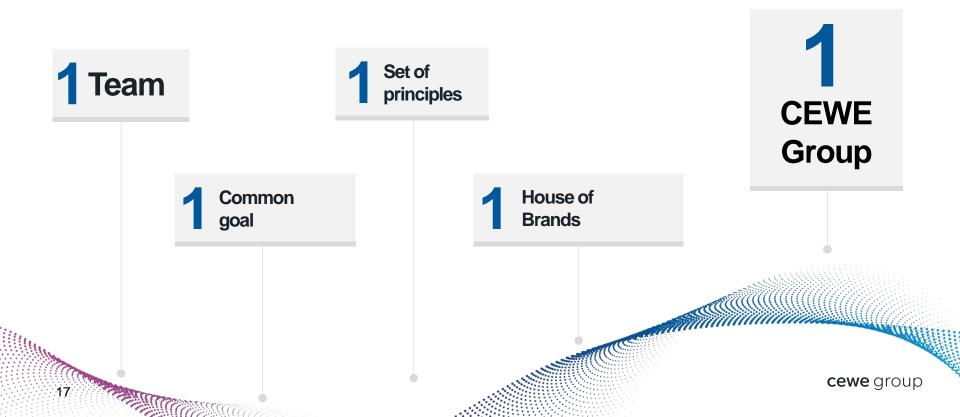


cewe group

CEWE Group

Together we are more than the sum of our parts



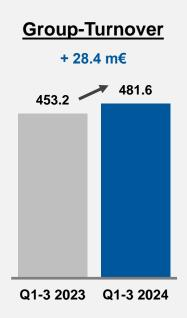


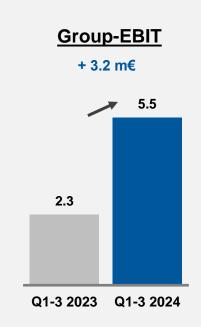
Contents

Introduction	4-17
Equity Story	19-41
Sustainability	43-46
Share	48-52
Details Photofinishing	54-88
Results 2023	90-107
Results Q1-3 2024	109-133

CEWE with turnover and earnings lead after the first nine months of 2024: Full-year targets clearly confirmed

in Euro millions







Reported Group turnover increases by +6.3% to 481.6 million euros (Q1-3 2023: 453.2 million euros).



Excluding the (earnings-neutral) conversion of a trading partner to commission-based billing, Group turnover would have increased by (comparable with previous year) +4.4%.



Group EBIT increases by +137% to 5.5 million euros (Q1-3 2023: 2.3 million euros).



Turnover and EBIT thus slightly better than planned for Q1-3.

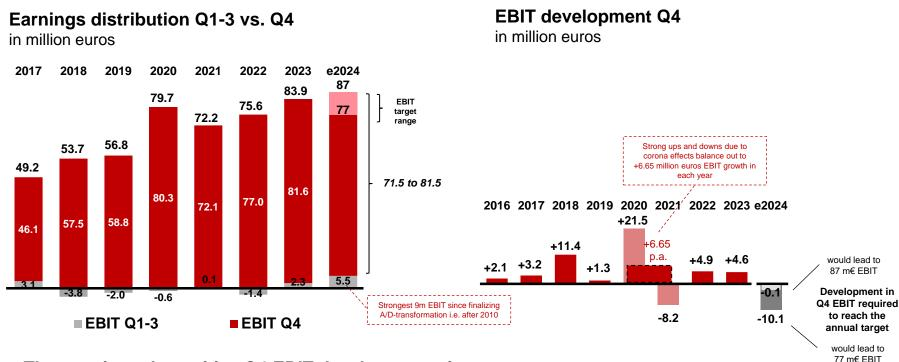


Annual targets for 2024 clearly confirmed with Q1-3: Group turnover to increase to up to 820 million euros and Group EBIT to up to 87 million euros in 2024.

Q1-3 results confirm 2024 EBIT target: **CEWE** starts the Christmas quarter with an earnings lead

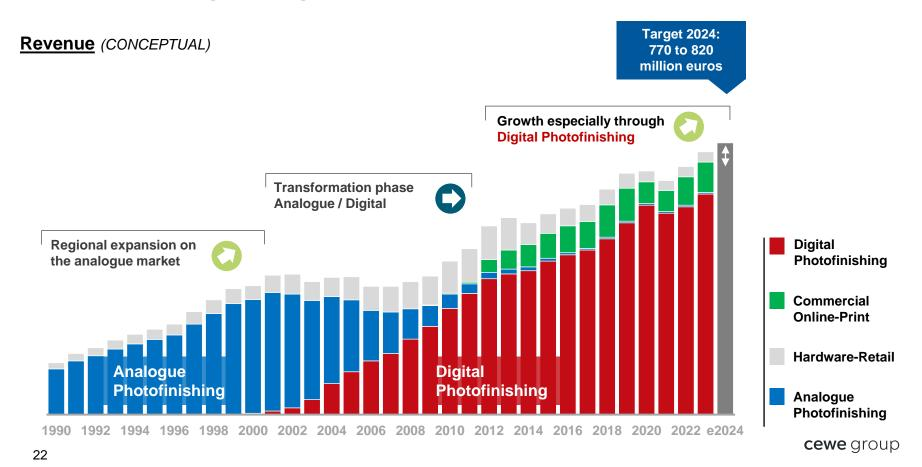
EBIT in million euros	Q1	Q2	Q3	Q1-3	Q4	Full Year
2023	5.2	-4.1	1.2	2.3	81.6	83.9
2024	8.1	-2.7	0.1	5.5		EBIT e2024 77 to 87
Δ 2024 vs. 2023	+2.9	+1.4	(-1.1)	+3.2		

Comparison with Q4 EBIT development of previous years

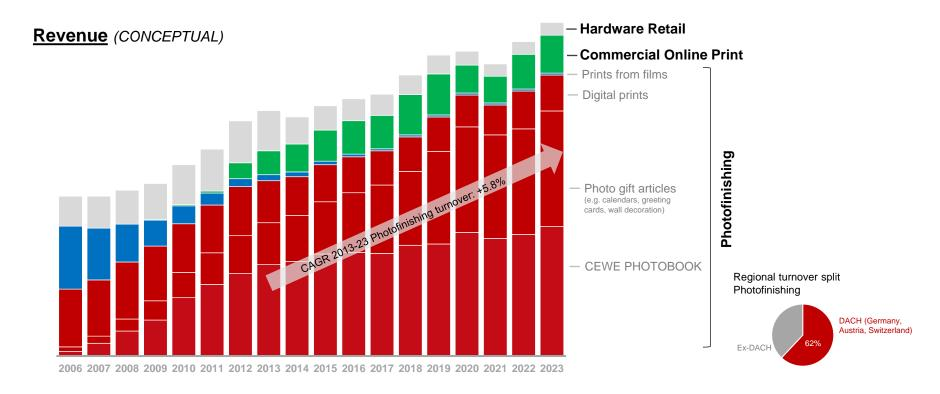


The consistently positive Q4 EBIT development of recent years makes the EBIT target range appear achievable

CEWE on a long-term growth path

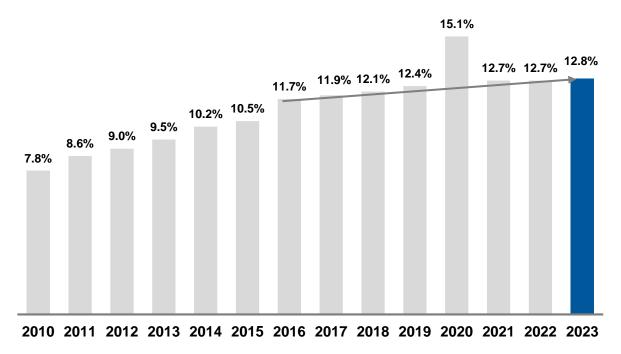


Growth in revenue for various product groups



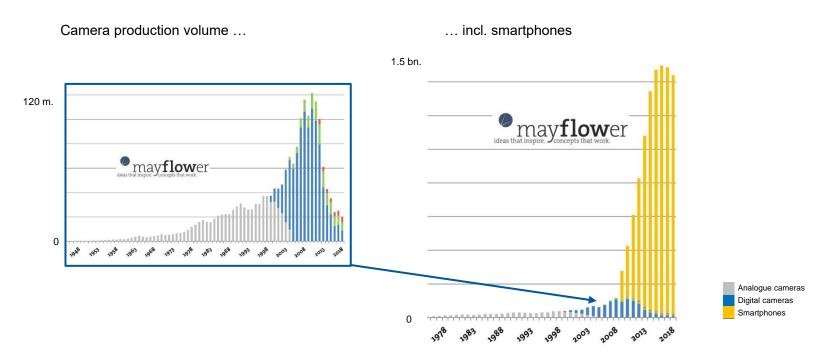
» CEWE PHOTOBOOK and photo gift articles replace single-print revenue

Strong development: Operational Photofinishing EBIT margin*



* without special items shown in segment reporting (mainly PPA-effects)

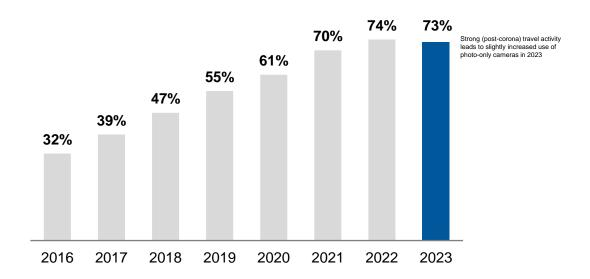
Worldwide camera production



» Smartphones are the most important devices for taking pictures

CEWE takes advantage of smartphone photography

Share of smartphone images in CEWE production in December in %



Commercial Online-Print













» Business and advertising prints: flyers, business cards, stationery, packaging, promotional items, etc.

Benefits of Online Printing

The sum of all advantages are directly handed over to our customers:

- Significant price advantage
- Printing quality
- Service quality/personal contact person
- Standard artwork check included
- Acceptance of print data until 6pm for next day delivery
- **Environmentally conscious printing**
- Reseller benefits











» The internet makes printing more efficient

Strategic Priorities

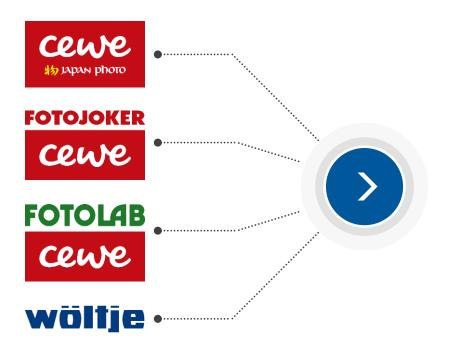
Commercial Online-Print





cewe group

CEWE Retail with focus on Photofinishing business





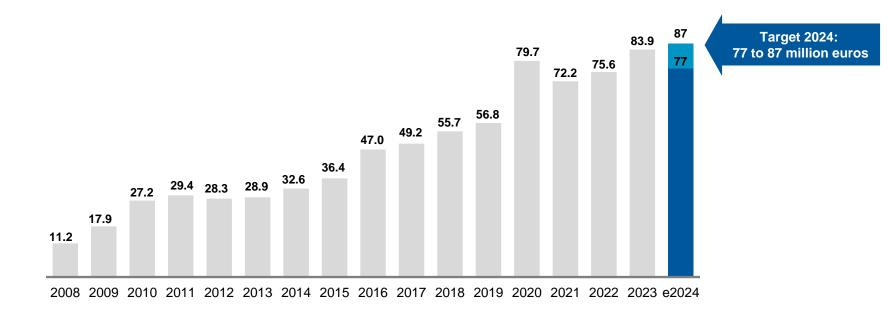
101 stationary photo retail stores in Scandinavia and Central Eastern Europe



E-commerce webshops sell hardware (cameras and accessories) and photo products from CEWE at the POS and on the Internet

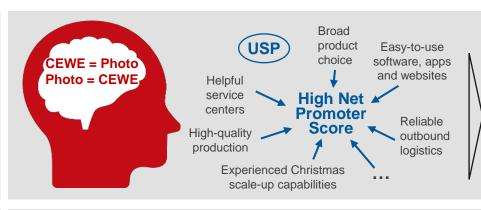
EBIT 2024 will continue the line of increasing results

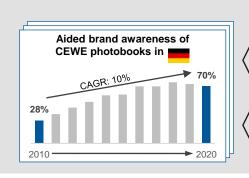
EBIT in million euros



CEWE's competitive advantages are hard to replicate

Brand





20%
CAGR marketing spend
(2005-2020)

CEWE
Photo Award

World's biggest photo
award

Technology

Easy access to CEWE photo products anywhere anytime

Dedicated in-house tech development teams built up over many years

Available offline & online

partners, their websites/apps ...

■ as well as more than 20,000 CEWE

photostations at their POS across

Europe which also serve as pick-up

opportunities (in addition to mail order)

and information points for consumers

Management of numerous retail

 Continuous improvement of broad suite of online order opportunities: mobile apps (iOS, Android) as well as

desktop software and web-app for all CEWE products and channels

Online access through

any technology

Automatic product design

- Continuous development of CEWE's applications for increased ease-of-use
- Clear vision and implementation roadmap for AI features to speed up and automate the product design process for customers

Growth opportunities in Photofinishing

Still ongoing slight product mix shift to value added products



Al-functionality in ordering applications to attract customers who don't buy yet today

Continuous product innovations:
Premiumisation strategy

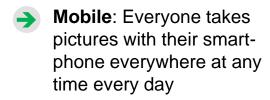


2000 2023

Digital Photofinishing

Turnover Growth

M&A: Track record of more than 40 acquisitions in the company's history







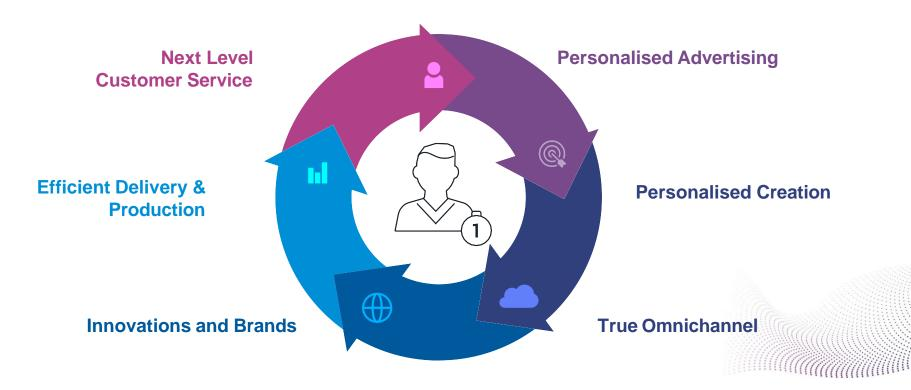


Growth beyond Germany: Increasing brand awarness and gaining market share

Premium positioning potentially allows for price increases

cewe group

Al impacting the CEWE value chain



Very solid perspective across all segments

Photofinishing

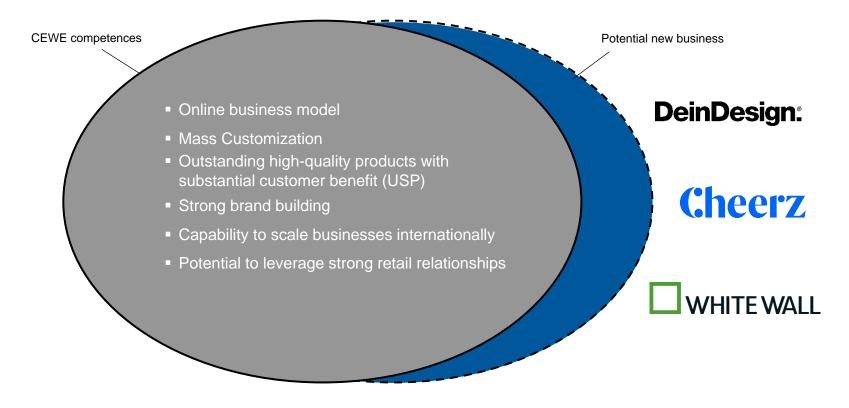
Commercial Online-Print

Retail

- » Very strong development
- Continuous and consistent development and innovation along many dimensions
- Acquisitions bring something new and support the strong organic development

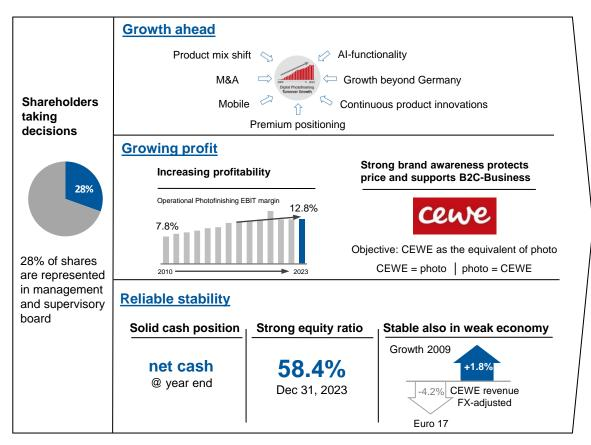
- » Cost position is key USP ...
- » ... and enables low price guarantee: new customers attracted
- » Well positioned
- » Very solid and increasing contribution to photofinishing segment

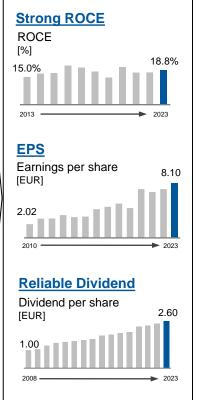
Corporate Development: In search of adjacent growth



» Corporate development: CEWE's well-known areas of expertise, but also new ground in adjacent areas

CEWE Equity Story



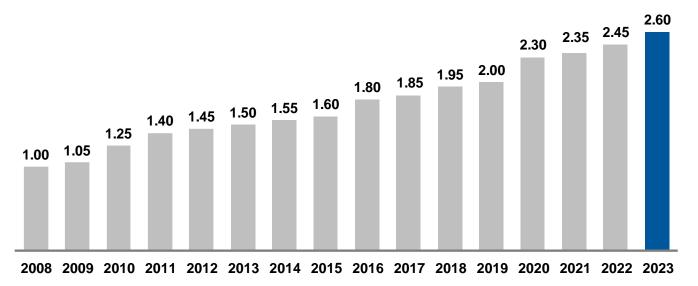




» Reliable stability, growing profitability, growth ahead

Fifteenth consecutive dividend increase

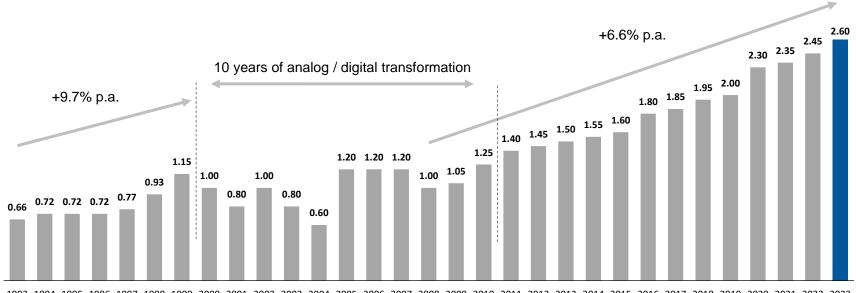
in euros





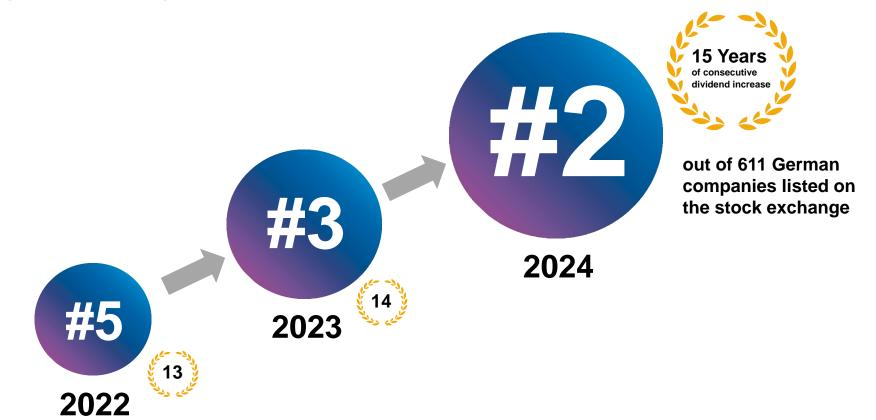
CEWE has been paying a dividend every year since it was listed on the stock exchange

Dividend in euros per share



1993 1994 1995 1996 1997 1998 1999 2000 2001 2002 2003 2004 2005 2006 2007 2008 2009 2010 2011 2012 2013 2014 2015 2016 2017 2018 2019 2020 2021 2022 2023

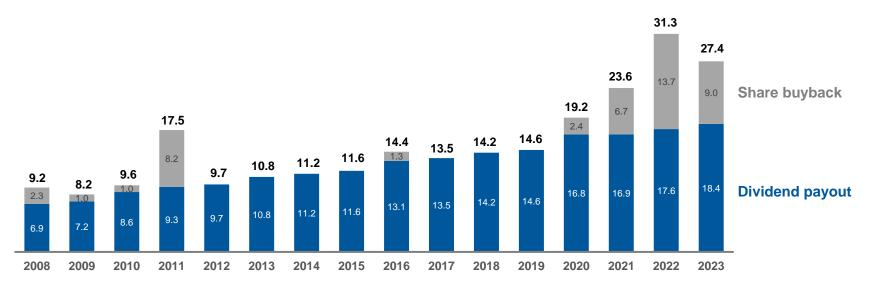
CEWE is a TOP dividend increaser



Share buybacks

In addition to the continuous dividend increase

Dividend payouts and share buybacks in million euros

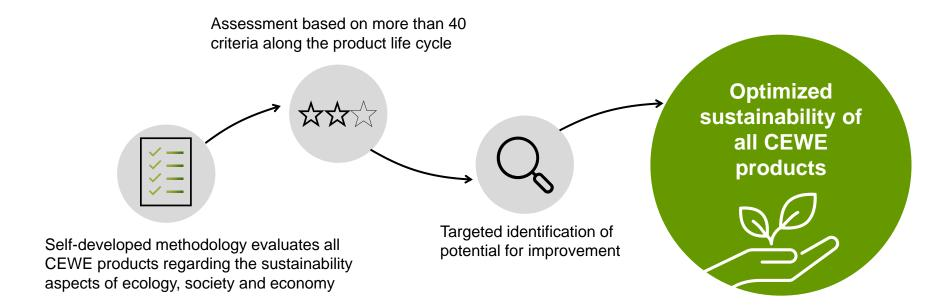


» New share buyback started in August 2024: Up to 20 million euros or 250,000 shares until end of May 2025

Contents

Introduction	4-17
Equity Story	19-41
Sustainability	43-46
Share	48-52
Details Photofinishing	54-88
Results 2023	90-107
Results Q1-3 2024	109-133

CEWE clearly focuses on reducing environmental pollution and conserving natural resources



Sustainability ratings: CEWE with excellent evaluation

The three most important rating agencies give CEWE a consistently positive rating



CEWE for the third time in a row among 'Europe's Climate Leaders'



- Financial Times and Statista analyzed more than 400 European companies with regard to the reduction of their emissions in relation to their turnover
- » For the third time in a row, they also rank CEWE among 'Europe's Climate Leaders', highlighting the company's leading role in reducing emissions intensity

14th Sustainability Report published



Contents

Introduction	4-17
Equity Story	19-41
Sustainability	43-46
Share	48-52
Details Photofinishing	54-88
Results 2023	90-107
Results H1 2024	109-133

Share data

CEWE Stiftung & Co. KGaA ISIN DE0005403901, WKN 540390, CWC

Market segment regulated market

Prime Standard

Index SDAX

DAXplus Family 30

ISIN DE 0005403901

Symbol CWC
Reuters CWCG.DE
Bloomberg CWC GR

Date of initial listing March 24, 1993

Number of shares 7,442,003



Analysts















» Broad analyst coverage

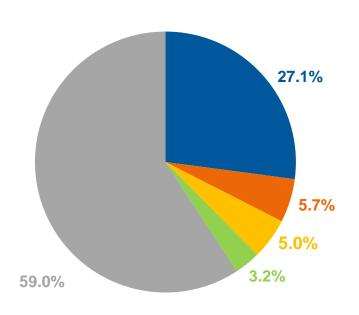
Consistently positive analyst opinions

Current analyst recommendations

Analyst		Date	Recommendation	Target
BAADER	Volker Bosse	22.11.2024	Buy	126 Euro
GSC.	Jens Nielsen	09.12.2024	Buy	148 Euro
HAUCK & AUFHÄUSER	Christian Salis	04.12.2024	Buy	132 Euro
Kepler Cheuvreux	Duarte Murta	14.11.2024	Buy	125 Euro
ımontega	Ingo Schmidt	15.11.2024	Buy	148 Euro
√√ M.M.WARBURG&CO	Thilo Kleibauer	14.11.2024	Buy	135 Euro
ODDO BHF	Klaus Breitenbach	12.12.2024	Buy/Outperform	145 Euro

Stability through anchor shareholders

Shares in %



7.4 million shares

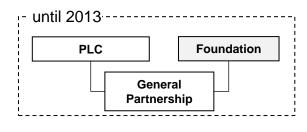


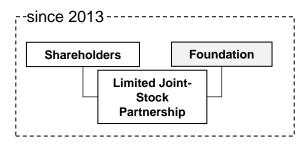
Legal structure: Limited Joint-Stock Partnership

Public limited company/ stock corporation

is and remains

- ... a gateway to capital markets
- ... the advocate of a permanent focus on returns on capital employed and on profitability





Foundation

is and remains

- •... the managing body (in accordance with the intention of the founder)
- •... the advocate of a long-term mindset

Advantages of family-run, stock-exchange listed companies

Advantages Situation at CEWE Less short-term quarterly mindset obliges Large-scale investment in digital technology in order to secure the future of the company Focus on a few core areas ... Photofinishing as the core area of business; new area with positive synergies Family enterprise ... in which the management is an expert Anchor persons in the management have shaped the development of the industry for many years No principal-agent problems Board of Management and Supervisory Board with large share ownership mainly organic growth, only minor acquisitions Only "digestible" acquisitions Sound financing Sound equity ratio Comprehensive available credit lines Joint heirs of company founder (represented in supervisory board) Transparent information policy Comprehensive IR activities Stockexchange CEWE listed shareholder structure company Focus on earnings Profit in each year of transformation

» CEWE combines the advantages of stock-exchange listed companies and family enterprises

cewe group

Contents

Introduction	4-17
Equity Story	19-41
Sustainability	43-46
Share	48-52
Details Photofinishing	54-88
Results 2023	90-107
Results Q1-3 2024	109-133

Order at CEWE: Anytime & anyplace

The customer can choose from 4 order channels:



IN-STORE



ONLINE



DESKTOP SOFTWARE



APP

V

- True self service for customers, simple for store staff to manage
- Integrated iOS- and Android card reader
- Easy, fast and intuitive
- New, attractive creative output products

- Easy, convenient in-browser option
- Includes 6 months free project storage
- Photo editing options
- Automatic layout function selecting multiple photos
- Personalisation available with text and clip-art

- Fully functional software with extensive editing features
- Ideal for larger photo books
- Save projects offline
- Include QR codes for Videos in photo books
- · Full range of products available
- Pre-made templates
- Cover highlights
- Assistant available



- Intuitive, quick and easy
- In-app Photo editing
- Automatic layout function selecting multiple photos
- Options for personalisation with text and clip-art



cewe group

The In-Store solution: On-site Printing via Mobile Devices



meine **cewe** sofortfotos





» Instant print orders placed via mobile devices

Innovations @ CEWE


Focus of innovations that have led to a continuous flow of new products in recent years:

- The comprehensive **strengthening of the CEWE** brand as a photofinishing brand, also through the CEWE PHOTO AWARD, now the world's largest photo competition.
- The **multi-brand strategy** with the brands Pixum, DeinDesign, WhiteWall and Cheerz, which cover additional market segments.
- The **consistent orientation towards "mobile phones"** as an order channel: No photofinisher in Europe receives more orders directly from cell phones.
- The establishment of MAIC, the "**Mobile and Artificial Intelligence Center**," to bundle knowledge and findings on artificial intelligence and implement applications. Last year, CEWE received the prestigious EISA award for the resulting mobile app.

Innovation Days 2024



New Panoramic Page for CEWE PHOTOBOOK



cewe group

New Additions for CEWE PHOTOBOOK



Memento Pocket



100% Recycled Paper



Black End Pages – Photogr. Paper



CEWE PHOTOBOOK Gift Packaging

New Calendars & Additions



New Designs with new Fonts



New Wall Calendar square



New Gift Service Wall Calendar A3



New black spiral binding

New Fineline Calendar



New Photo Gifts









6 new Photo Gifts

Photo money gift Photo christmas ornament Photo labels Photo Magnet Stripe Premium Photo Puzzle 1.5, 2K pieces Photo Domino

2 new Advent Calendars

Desk Advent Calendar XXL Advent Calendar with Door Print

- & kinder® Chocolate
- & Ferrero Pralines
- & Tony's Chocolonely

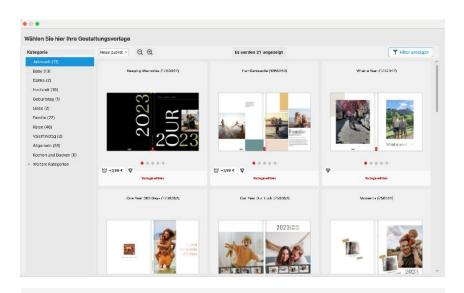
2 new Photo Prints Products

Little Prints Retro and Square Prints with & without box 7 Photo **Design Products**Design photo mug
Guest book
Welcome sign
Zodiac sign poster
Zodiac sign mug
XXL Retro print
Family planner on acrylic glass

New CEWE Photobook Mobile Editor







New Design Template selection

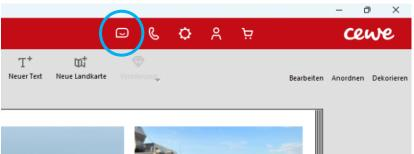


New Smart Layouts

New ChatBot and 3D product display

- New ChatBot for assistance
- New 3D display for products

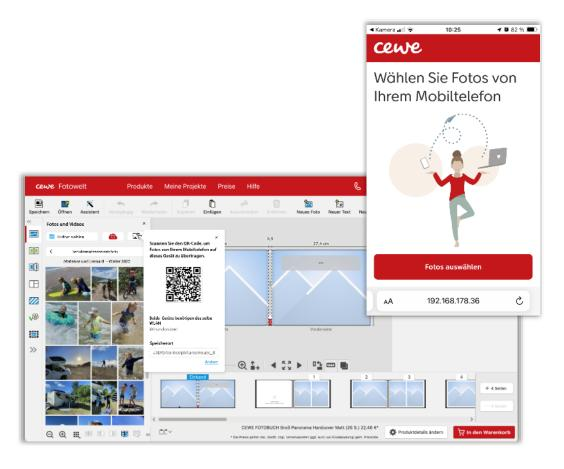




New Smart photo transmission

- Scan a QR code
- · Select your photos on your cell phone
- Transfer photos and find the photos directly in the editor





New Electronic payment procedures

- Direct integration of Apple Pay and Google Pay in ordering applications
- New payment methods in all clients
 - Twint (Switzerland)
 - Klarna (various countries)









Photo selection and distribution

Holding together photos that "belong together"









Event detection


Photo selection

Photo distribution

Page layout

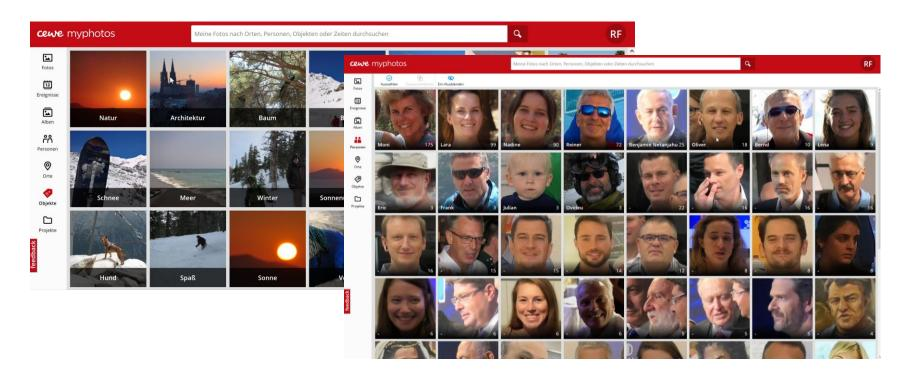
Super resolution

Al-based resolution enhancement for printing



- Challenge through messenger pictures
 - » Low resolution & compression artifacts
- Approach
 - » Resolution increase through artificial intelligence (GAN)
- Products season 2020
 - » Wall art, advent calendars: every fourth picture improved
 - » Wall calendar A2: two of three images improved

Face recognition and objects



» Together with "Places" basis for the CEWE PHOTOBOOK on command

Intelligent cropping developed by MAIC (intent driven)



CEWE PHOTOBOOK – Launches 2023/24







CEWE Photo Products – Launches 2023/24





Organic Case

Fine Art Print On Alu-Dibond

Dein Design:

Premium Photo Blancet





Advent Calendar with Poster Collage



Photo Streetmap Poster



New CEWE App calendar Editor







Black and White now also in ultraHD





WhiteWall technology Inhouse optimized sharpening

Sharpening perfected Matched to the respective output process

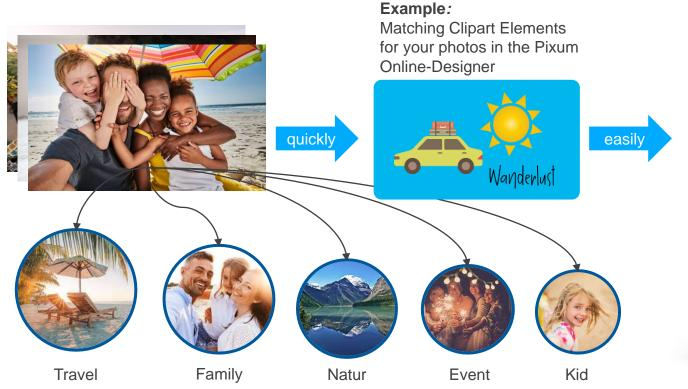
Increased production resolution

Ensures perfect results

Available as option in the configurator

Al-supported occasion recognition







TIPA World Awards 2024 for CEWE, Pixum and WhiteWall







2024 "Best Photo Service"

CEWE Freeform Stickers from CEWE Photostations



2024 "Best Consumer Photo Print App"

Pixum App



2024 "Best Photo Lab"

WhiteWall ultraHD sharpening for black and white photo prints







TIPA World Awards 2024 for CEWE





"Best Photo Service" CEWE Freeform Stickers from CEWE Photostations





cewe

The motive is cut out along its contour, giving the sticker a unique shape.

TIPA World Awards 2024 for Pixum





"Best Consumer Photo Print App" Pixum App





The leading mobile application for photo products: "User-friendly interface and effortless navigation"

TIPA World Awards 2024 for WhiteWall





"Best Photo Lab" WhiteWall ultraHD sharpening for black and white photo prints





This process gives the images an impressive depth of detail and sharpness.

German Brand Award: CEWE & ZWILLING







Individualized ZWILLING thermo mug

Efficiency: Extended Production in Kozle / Poland









Efficiency: Extension of the production facility in Eschbach





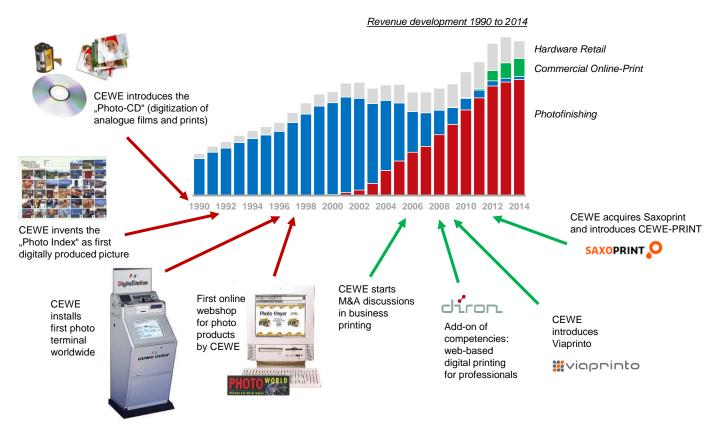
Efficiency: Extension of the production facility in Eschbach







Early innovations as key success factor



» Each growth area needs patience ... and long-term perspective

Success Factor "Customer Focus"

Customer Charter: Digitisation with Responsability



1. We protect your data



2. Our technologies shall help you



3. You have the control and all degrees of freedom



4. We are open and transparent



5. We want to shape our future based on European values

Success Factor "Customer Focus"

CEWE Customer Charter Advisory Board



Prof. Dr.

Susanne Boll-Westermann

Professor of Multimedia and Internet at the Faculty of Computer Science at the University of Oldenburg

Member of the Board of OFFIS e.V. Institute of Computer Science



Prof. Dr. Dr. h.c. mult.

Wolfgang Wahlster

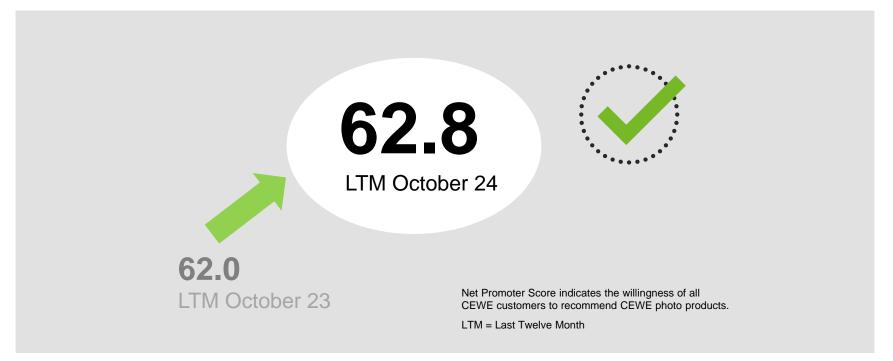
Professor of Computer Science and CEA of the German
Research Center for Artificial Intelligence (DFKI)



Ranga Yogeshwar Science journalist, physicist and moderator

Consumer Centricity: Net Promoter Score increased again





cewe Photo Award

254.916

submitted photos

69 countries

School's Out by Ruedi Frei, CH

25.491,60 €

collected as donation for SOS Children's Villages worldwide

24 monthly winners



12.881

photos submitted to Young Talent Award

May 31, 2025



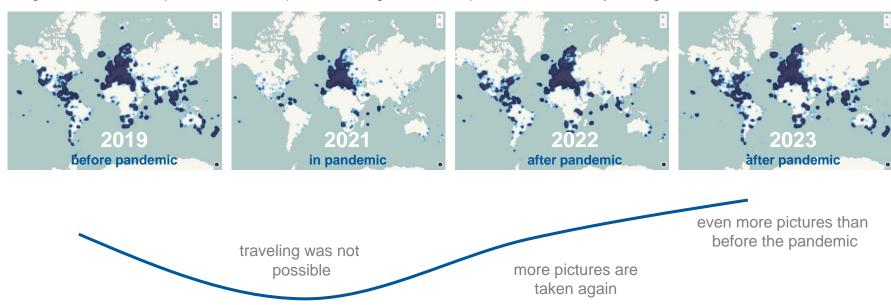


Contents



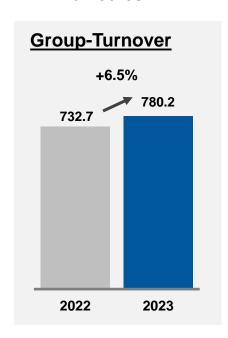
Photography is back the way it was before the pandemic

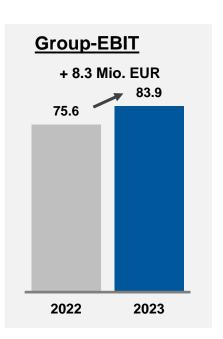
Origin and number of photos in CEWE photofinishing sites in the period from January to August



CEWE exceeds targets for 2023 with new highs in turnover and earnings

in million euros





Rounding differences may occur.

- Group sales increase by EUR 47.5 million to EUR 780.2 million in 2023 (2022: EUR 732.7 million).
- [Including futalis, which was sold at the end of 2023, sales increase by EUR 47.8 million to EUR 788.8 million in 2023 (2022: EUR 741.0 million)].



Group EBIT increases by EUR 8.3 million to EUR 83.9 million (2022: EUR 75.6 million).



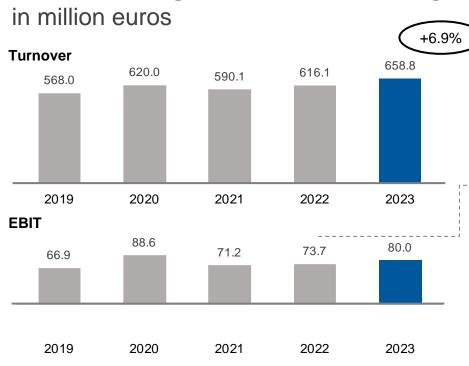
 [Including futalis, EBIT increases by EUR 6.0 million to EUR 81.6 million in 2023 (2022: EUR 75.6 million)].



 Turnover (EUR 720 to 780 million) and EBIT target (EUR 70 to 82 million) for 2023 clearly achieved and exceeded.



Business Segment Photofinishing Q1-4



» Photofinishing with record in turnover and strong earnings in 2023

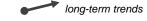
- Photofinishing turnover increases significantly by +6.9% in 2023. Almost 6% pct. come from price increases and a good 1% pct. from (demand-driven) volume growth.
- Thanks to its strong brand positions and marketing activities, CEWE is able to convert the high level of vacation travel activity in 2023 into business growth with many new photo images among consumers.
- Photofinishing EBIT thus improved by a strong +6.3 million euros due to volume and price factors.
- Special effects 2023: EUR -4.0 million
 - Effects from the purchase price allocation of Cheerz: EUR -0.9 million
 - Effects from the purchase price allocation of WhiteWall: EUR -2.1 million
 - Effects from the purchase price allocation of Hertz: EUR -0.5 million
 - Provision for software licenses: -0.5 million euros
- Special effects 2022: EUR -4.2 million
 - Effects from the purchase price allocation of Cheerz: EUR -1.7 million
 - Effects from the purchase price allocation of WhiteWall: EUR -2.1 million
 - Effects from the purchase price allocation of Hertz: EUR -0.4 million

Photofinishing-Turnover by Quarter

Seasonal distribution: CEWE 2019 to 2023 - Turnover by quarter in million euros

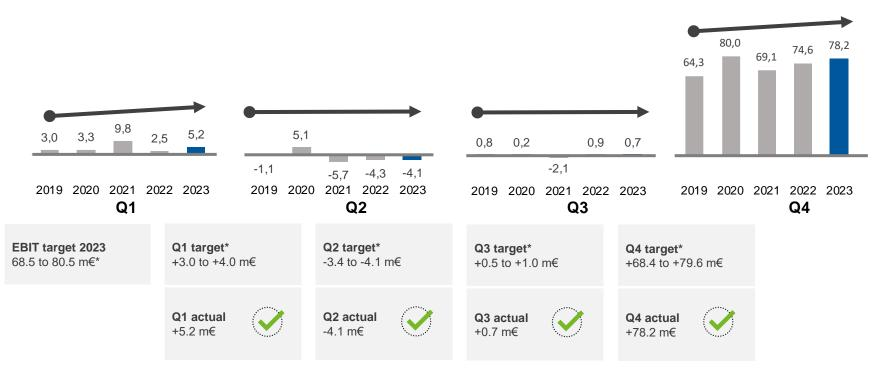


» Photofinishing turnover in 2023 above planned target range

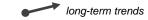


Photofinishing-EBIT by Quarter

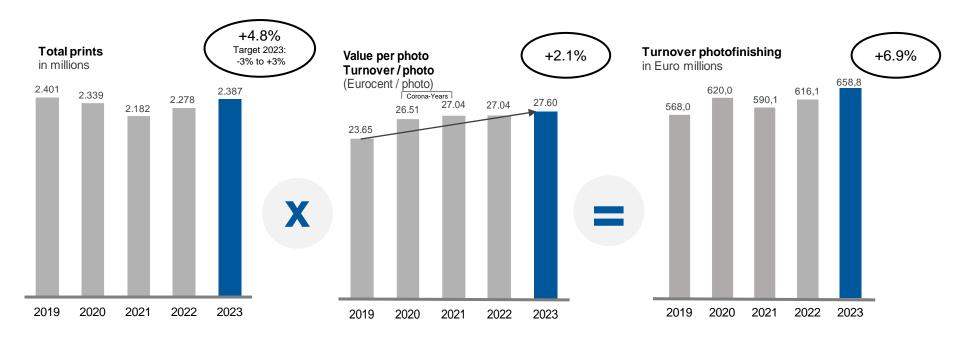
Seasonal distribution: CEWE 2019 to 2023 – EBIT by quarter in million euros



» Photofinishing-EBIT in 2023 at upper end of target range

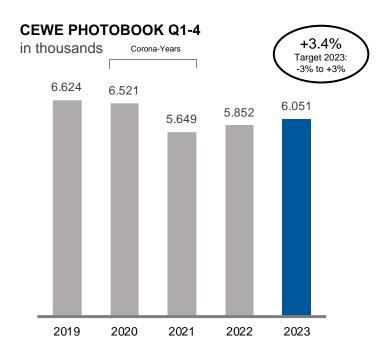


Number of prints and turnover Photofinishing Q1-4



- » Photo volume and turnover per photo continue to increase and push up photofinishing turnover
- » Photo volume thus almost at pre-corona level
- » Value per photo increasing as before Corona, only temporarily interrupted by Corona special effects

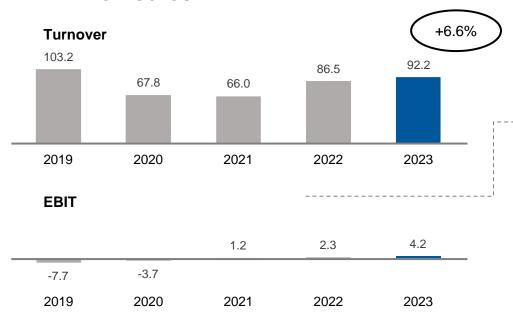
CEWE PHOTOBOOK



- » While the classic multi-photo product was still feeling the temporary lack of images at the end of the pandemic years, mainly due to vacation restrictions (including little to no long-distance travel), the CEWE PHOTOBOOK is in 2022 and 2023 picking up again (even more than the expected target for 2023)
- » CEWE PHOTOBOOK turnover increases more than proportionately to volume growth, as demand for photobooks with more pages and larger formats is increasing in addition to the price increase

Business Segment Commercial Online-Print Q1-4

in million euros

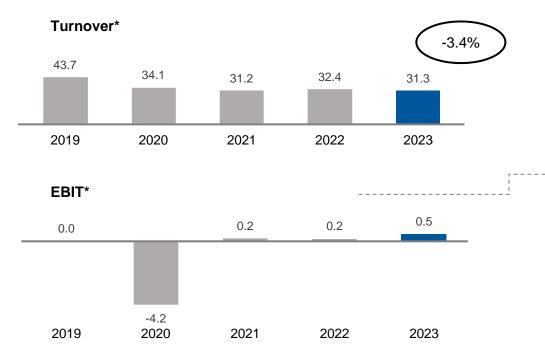


- COP turnover continues to grow in 2023 with the "best price guarantee" for its customers: up 6.6%. As expected, the growth rate slowed over the course of the year (+26.6% in Q1, +4.7% in Q2, +2.7% in Q3 and -2.4% in Q4), as the previous year's basis for comparison in 2022 became continuously stronger.
- COP can significantly improve its EBIT by a strong EUR 1.9 million to EUR 4.2 million (2022: EUR 2.3 million).
- Cost efficiency in production enables COP to continue to grow profitably.
- Special effects 2023: EUR -0.1 million
 - Effects from the purchase price allocation of Laserline: EUR -0.1 million
- Special effects 2022: EUR -0.2 million
 - Effects from the purchase price allocation of Laserline: EUR -0.2 million

» COP continues to increase its earnings with "best price guarantee" and cost efficiency

Business Segment Retail* Q1-4

in million euros



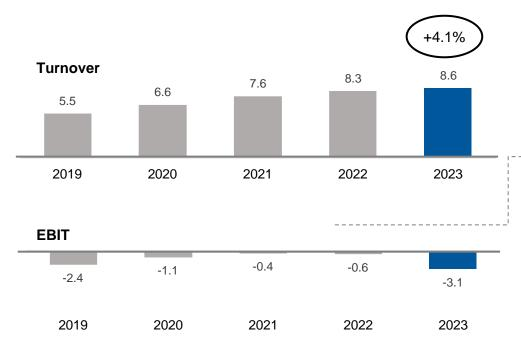
• In line with its strategy, the retail sector is concentrating on the Photofinishing business - as it has done for years - and is deliberately cutting out lower-margin hardware turnover: As a result, it did achieve a turnover slightly below the previous year's level in 2023. Negative currency effects in particular are reducing the revenue base; adjusted for currency effects, Retail is even showing slight growth of +1.4%.

- Despite FX-related decline in turnover, earnings improved by EUR 0.3 million to EUR 0.5 million.
- Special effects 2023: none
- Special effects 2022: none

[»] Retail continues to be well positioned with optimized store structure

Business Segment Other Q1-4

in million euros



» futalis sold at the end of December 2023

Structural and corporate costs and profits arising from real estate property and company investments are shown in the "other" business segment.

- The turnover of EUR 8.6 million is attributable exclusively to futalis (2022: EUR 8.3 million).
- Due to the sale of futalis at the end of December 2023, futalis is to be carved out of the Group income statement in accordance with IFRS 5.
- Excluding futalis, no turnover was generated in the Other segment (turnover in 2022 excluding futalis: EUR 0.0 million).
- Including futalis, the EBIT contribution of the Other segment amounted to EUR -3.1 million in the last financial year (2022: EUR 0.0 million).
- The futalis EBIT of EUR -2.3 million includes a negative operating result of EUR -1.0 million, a depreciation of a production machine of EUR -0.8 million and a deconsolidation effect of EUR -0.5 million.
- Excluding futalis, the EBIT contribution from the Other segment amounted to EUR -0.8 million in the last financial year (2022: EUR -0.6 million).
- In addition, the income from real estate holdings reported in this segment was around EUR 0.2 million lower than in the previous year.

Consolidated income statement 2023

Figures in Euro millions	2022	in % of revenues	2023	in % of revenues	Δ as %	∆ as m€
Revenues	732.7	100%	780.2	100%	6.5%	47.5
Increase / decrease in finished and unfinished goods	0.0	0.0%	0.2	0.0%	-	0.3
Other own work capitalised	2.9	0.4%	4.2	0.5%	44.4%	1.3
Other operating income	29.2	4.0%	25.5	3.3%	-12.6%	-3.7
Cost of materials	-180.5	-24.6%	-187.4	-24.0%	-3.8%	-6.8
Gross profit	584.2	79.7%	622.7	79.8%	6.6%	38.5
Personnel expenses	-202.5	-27.6%	-218.9	-28.1%	-8.1%	-16.3
Other operating expenses	-252.8	-34.5%	-266.1	-34.1%	-5.3%	-13.3
EBITDA	128.8	17.6%	137.7	17.7%	6.9%	8.9
Amortisation/Depreciation	-53.2	-7.3%	-53.8	-6.9%	-1.1%	-0.6
Earnings before interest, taxes (EBIT)	75.6	10.3%	83.9	10.8%	11.0%	8.3
Financial income	0.7	0.1%	6.0	0.8%	-707%	5.2
Financial expenses	-1.5	-0.2%	-1.9	-0.2%	-26.2%	-0.4
Financial result	-0.8	-0.1%	4.0	0.5%	-	4.8
Earnings before taxes (EBT)	74.8	10.2%	87.9	11.3%	17.5%	13.1

Rounding differences may occur.

Growth in both PF (\pm 6.9%) and COP (\pm 6.6%) business segments are driving sales growth in the CEWE Group.

Higher own work capitalised due to takeover of Hertz.

Lower income from the reversal of provisions and from recyclable residual materials.

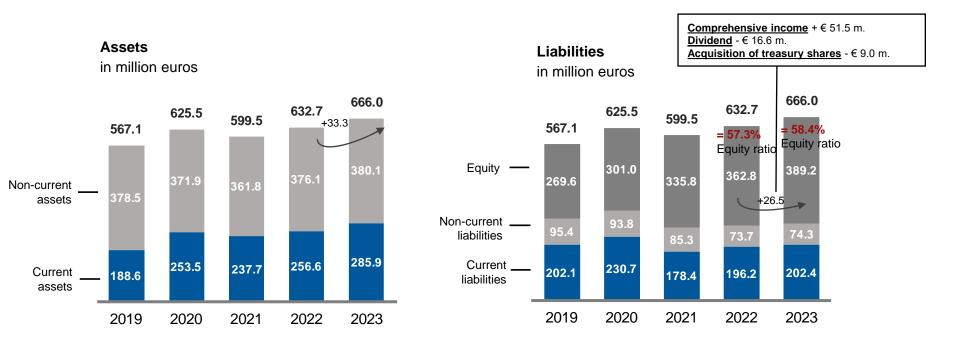
Absolute increase in line with sales trend, while seeing reduction in cost of materials ratio due to declining share of retail revenue and, above all, strong PF trend with price adjustments in sales.

Overall increase in personnel († COP; † PF Central Services). Tariff increases and payment of an inflation premium. Favorable execution of a Stock Option Plan in the previous year.

Business-driven absolute increase due to logistics and sales costs as well as increased marketing expenses; nevertheless, reduced ratio in percent of revenue due to stronger revenue growth.

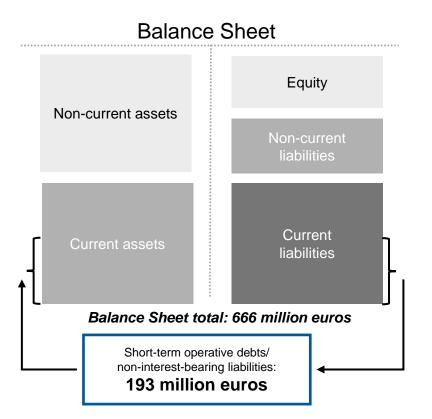
Profit distribution of a VC fund increases the financial income.

Balance Sheet on 31 December

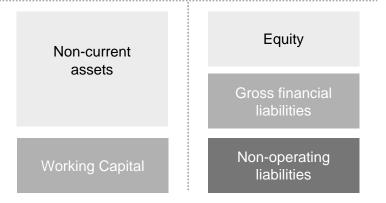


- Total Assets increased by € 33.3 m. to € 666.0 m. (+ 5.3%)
- CEWE with a strong equity ratio of 58.4 % (2022: 57.3 %)

From Balance Sheet to Management Balance Sheet



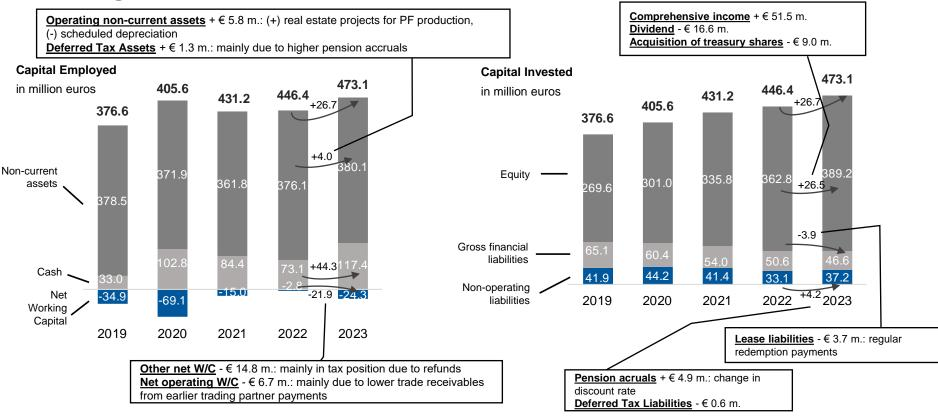
Management Balance Sheet



Balance Sheet total: 473 million euros

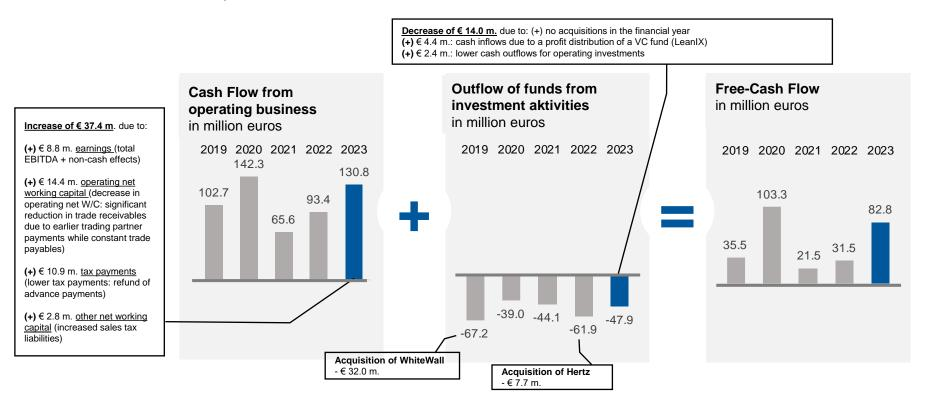
The Balance Sheet total is reduced to capital elements "to be paid for" (by way of dividends or interest) in the management balance sheet

Management-Balance Sheet on 31 December



» Increase in equity (+ € 26.5 m.) contributes to higher capital employed (+ € 26.7 m.)

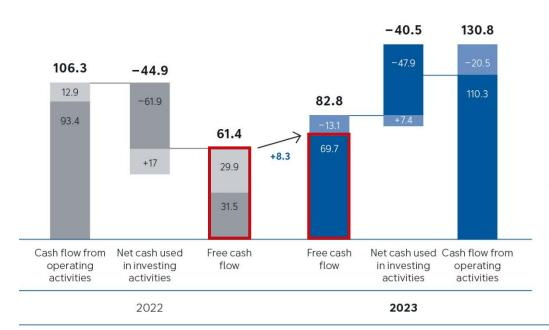
Free cash flow Q1-4



» Operating cash flow in particular increases free cash flow by 51.4 million euros

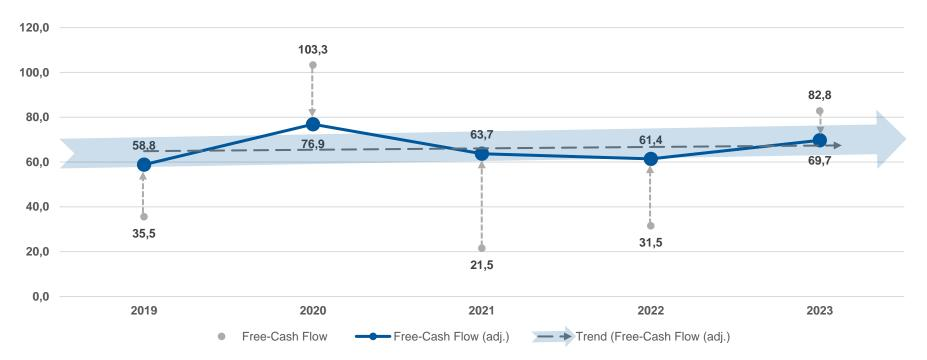
Normalized Free cash flow Q1-4

Normalised cash flow 2022 vs. 2023 in millions of euros



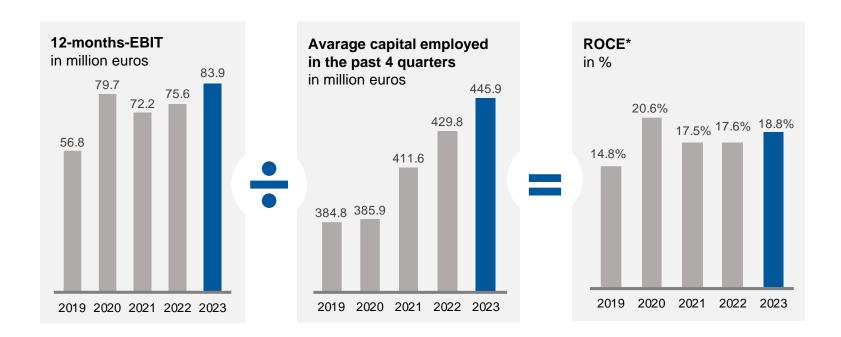
Distribution of profits from financial investments Normalisation of net cash used in investing activities	12.8 -5.4 7.4
Special investments in real estate (purchase/construction)	12.8
C	
Acquisition of Hertz	
Normalisation of cash flow from operating activities	
Tax payments exceeding tax expense	-11.5
Advance debt collection by business partners	
Normalisation account	
	Advance debt collection by business partners Tax payments exceeding tax expense Normalisation of cash flow from operating activities Acquisition of Hertz

5-year view: Normalized Free cash flow Q1-4



- » Normalized Free cash flow ranges between roughly € 55 m. and € 80 m. (average of ~ € 65 m.)
- » Slight upward trend is recognizable

ROCE



» ROCE up again year-on-year at a strong 18.8%

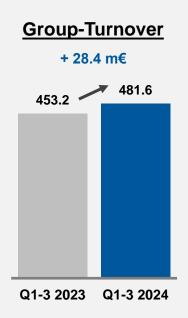
^{*} $ROCE = EBIT/\varnothing$ Capital Employed. Es können sich Rundungsdifferenzen ergeben.

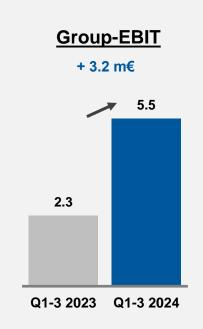
Contents

Results Q1-3 2024	109-133
Results 2023	90-107
Details Photofinishing	54-88
Share	48-52
Sustainability	43-46
Equity Story	19-41
Introduction	4-17

CEWE with turnover and earnings lead after the first nine months of 2024: Full-year targets clearly confirmed

in million euros







Reported Group turnover increases by +6.3% to EUR 481.6 million (Q1-3 2023: EUR 453.2 million).



Excluding the (earnings-neutral) conversion of a trading partner to commission-based billing, Group turnover would have increased by (comparable with previous year) +4.4%.



Group EBIT increases by 137% to EUR 5.5 million (Q1-3 2023: EUR 2.3 million).



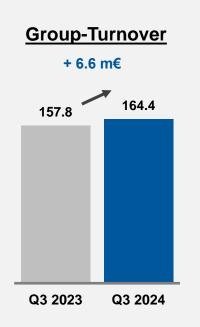
Turnover and EBIT thus slightly better than planned for Q1-3.

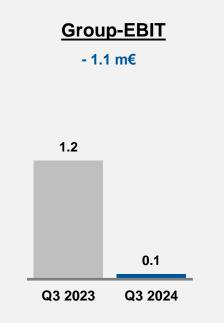


Annual targets for 2024 clearly confirmed with Q1-3: Group turnover to increase to up to EUR 820 million and Group EBIT to up to EUR 87 million in 2024.

Q3 with expected turnover and earnings development

in million euros







Reported Group turnover increases by +4.2% to EUR 164.4 million (Q3 2023: EUR 157.8 million).



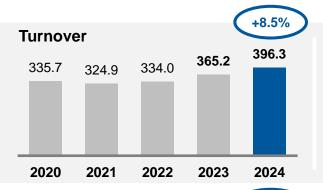
Excluding the (earnings-neutral) conversion of a trading partner to commission-based billing, Group turnover would have increased by (comparable with previous year) 2.1%.



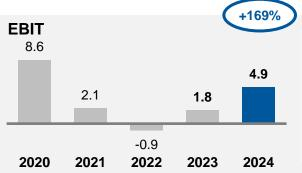
Group EBIT reaches EUR 0.1 million in the traditionally rather earnings-neutral third quarter (Q3 2023: EUR 1.2 million).

Business Segment Photofinishing Q1-3

in Euro millions



Photofinishing turnover increases by 8.5% in the first nine months to 396.3 million euros (Q1-3 2023: 365.2 million euros). The conversion of a retail partner supplied by CEWE to commission-based billing (without impact on EBIT) resulted in around 8.6 million euros of the increase in turnover. Excluding this change photofinishing turnover increased by 6.2%.



Photofinishing EBIT improves by a strong 3.1 million euros in the first nine months.

- Special effects Q1-3 2024: -2.2 million euros
- Effects from the purchase price allocation of Cheerz: -0.6 mill. euros
- Effects from the purchase price allocation of WhiteWall: -1.4 mill. euros
- Effects from the purchase price allocation of Hertz: -0.3 Mio. Mill. euros
- Special effects Q1-3 2023: -3.0 million euros
- Effects from the purchase price allocation of Cheerz: -0.7 mill, euros
- Effects from the purchase price allocation of WhiteWall: -1.6 mill. euros
- Effects from the purchase price allocation of Hertz: -0.2 mill, euros
- Software licenses no longer required : -0.5 mill. euros

Strong development in photofinishing: Q1-3 with significant growth in turnover and earnings.

cewe group

Business Segment Photofinishing Q3

in Euro millions



In the third quarter of 2024, photofinishing turnover increases by 5.8% to 136.1 million euros (Q3 2023: 128.7 million euros). The conversion to commission-based accounting of a retail partner supplied by CEWE (without effects on EBIT) accounts for around 3.3 million euros of the increase in turnover. Without taking this conversion into account photofinishing turnover increases by 3.2%.



As expected, the photofinishing EBIT of 0.4 million euros almost reached the previous year's level of 0.7 million euros, although e.g. around 1.5 million euros more were invested in marketing activities in Q3 than in the previous year (also in preparation for the Christmas business).

- Special effects Q3 2024: -0.8 million euros
- Effects from the purchase price allocation of Cheerz: -0.2 mill. euros
- Effects from the purchase price allocation of WhiteWall: -0.5 mill. euros
- Effects from the purchase price allocation of Hertz: -0.1 Mio. Mill. euros
- Special effects Q3 2023: -0.8 million euros
- Effects from the purchase price allocation of Cheerz: -0.2 mill. euros
- Effects from the purchase price allocation of WhiteWall: -0.5 mill. euros
- Effects from the purchase price allocation of Hertz: -0.1 mill. euros

» Photofinishing well within expected turnover and earnings development in Q3

Photofinishing-Turnover by Quarter

Seasonal distribution: CEWE 2020 to 2024 – Turnover by quarter in million euros



» Photofinishing turnover slightly above the planned target range also in the third quarter

Photofinishing-EBIT by Quarter

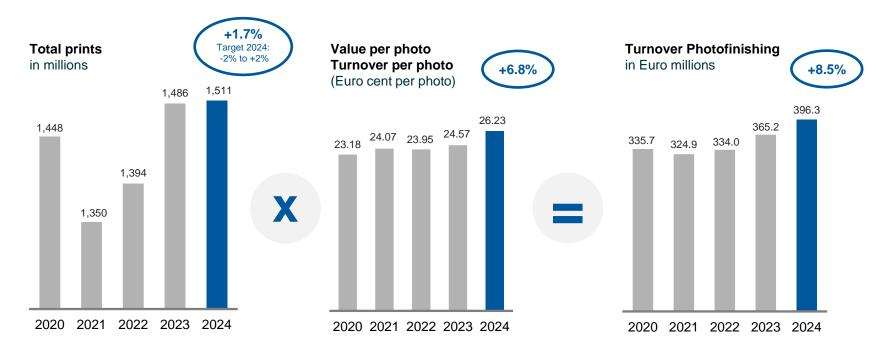
Seasonal distribution: CEWE 2020 to 2024 – EBIT by quarter in million euros



Long-term trend

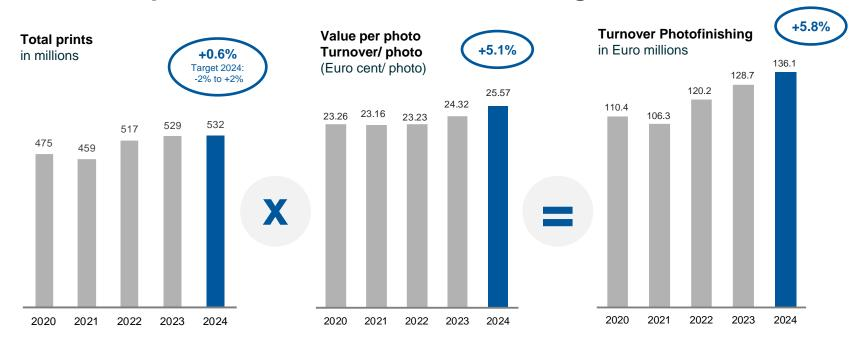
» Photofinishing EBIT in the third quarter fully in line with expectations

Number of prints and turnover Photofinishing Q1-3



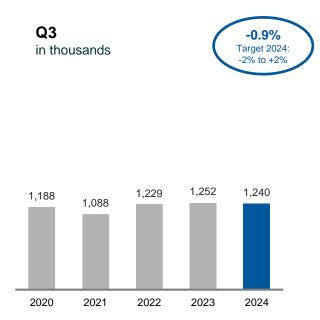
- » Photo volume and turnover per photo continue to increase and push up photofinishing turnover
- » Trend of increasing turnover per photo due to premiumization (more valuable product mix) and price increases clearly visible

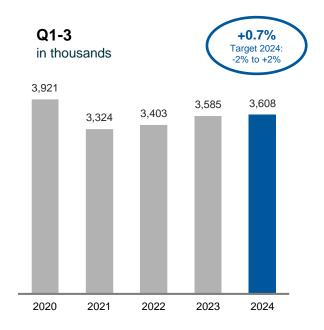
Number of prints and turnover Photofinishing Q3



» Trend of increasing turnover per photo due to premiumization (more valuable product mix) and price increases clearly visible

CEWE PHOTOBOOK

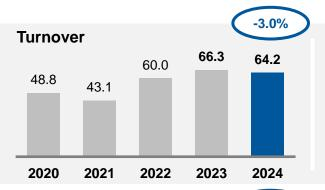




- » Trend towards higher-value CEWE PHOTOBOOKS continues: although the number of photo book copies fell slightly in Q3, the books have more pages with more photos displayed
- » Overall CEWE PHOTOBOOK with significant growth in turnover compared to previous year (+5% in Q3, +8% in Q1-3)

Business Segment Commercial Online-Print Q1-3

in Euro millions



Commercial Online-Print (COP) turnover fell only slightly in the weaker overall market in the first nine months, by -3.0%. With its best price guarantee, Commercial Online-Print is succeeding in maintaining its position in the competitive environment.



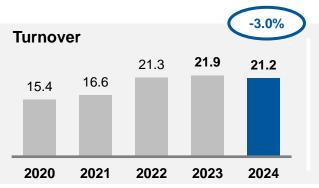
Despite a slight decline in turnover, the Commercial Online-Print was able to significantly improve its EBIT by 0.5 million euros to 2.0 million euros (Q1-3 2023: 1.5 million euros). Cost efficiency in production allows the Commercial Online-Print to continue to increase profitability.

- Special effects Q1-3 2024: -0.08 million euros
- Effects from the purchase price allocation of Laserline: -0.08 mill. euros
- Special effects Q1-3 2023: -0.08 million euros
- Effects from the purchase price allocation of Laserline: -0.08 mill. euros

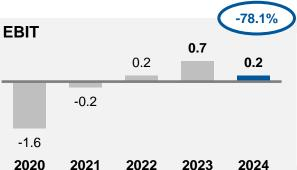
» COP with significantly improved earnings in Q1-3 despite slight decline in turnover

Business Segment Commercial Online-Print Q3





Commercial Online-Print (COP) turnover declines only slightly in the weaker overall market in the third quarter. With the best price guarantee, Commercial Online-Print still seems to be able to lose less compared to the competition and thus gain market share.



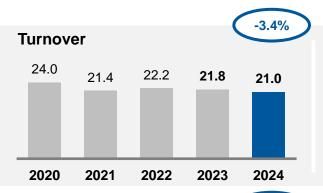
In a printing market that was temporarily particularly weak and competitive in Q3, Commercial Online-Print thus achieved an EBIT of 0.2 million euros (Q3 2023: 0.7 million euros).

- Special effects Q3 2024: -0.03 million euros
- Effects from the purchase price allocation of Laserline: -0.03 mill. euros
- Special effects Q3 2023: -0.03 million euros
- Effects from the purchase price allocation of Laserline: -0.03 mill. euros

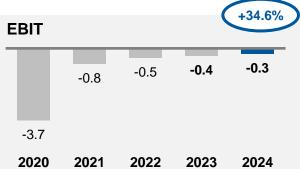
» Commercial Online-Print continues to hold its own against the market development in Q3

Business Segment Retail* Q1-3

in Euro millions



Hardware retail continues to be well positioned and, in line with expectations and strategy, achieved turnover of 21.0 million euros (Q1-3 2023: 21.8 million euros), a decrease of -3.4%. By focusing on the Photofinishing business and cutting out low-margin hardware business, the active reduction in turnover in the years before the onset of the coronavirus crisis was already as planned around -10%.



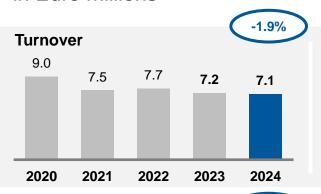
The traditionally slightly negative EBIT for the first nine months due to the seasonal nature of the business (with a peak in earnings in the Christmas business of the fourth quarter) improved to -0.3 million euros.

- Special effects Q1-3 2024: none
- Special effects Q1-3 2023: none

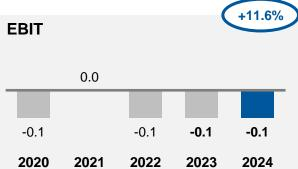
» Retail business remains well positioned with optimized store structure

Business Segment Retail* Q3

in Euro millions



Hardware retailing continues to be well positioned and, in line with expectations and strategy, achieves a slight 1.9% reduction in turnover to 7.1 million euros (Q2 2023: 7.2 million euros). By focusing on the Photofinishing business and cutting out low-margin hardware business, the active reduction in turnover in the years before the onset of the coronavirus crisis was already around -10%.



Despite the decline in turnover, the EBIT, which is traditionally slightly negative in the third quarter due to the seasonal nature of the business (with a peak in earnings during the Christmas business in the fourth quarter), remained constant.

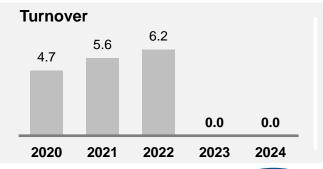
- Special effects Q3 2024: none
- Special effects Q3 2023: none

» Retail business remains well positioned with optimized store structure

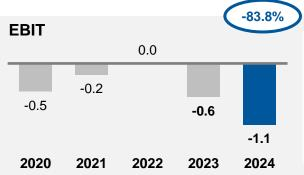
Business Segment Other Q1-3

in Euro millions

Structural and corporate costs and profits arising from real estate property and company investments are shown in the "other" business segment.



Following the divestment of futalis in December 2023, there will no longer be any turnover in the Other business segment. In accordance with IFRS 5, futalis was already removed from the income statement for the full year 2023 in the previous annual financial statements; accordingly, the previous year Q1-3 2023 is also no longer reported here with any turnover.



EBIT for 2023 is also reported without futalis effects. The reported EBIT contribution from the Other segment amounts to -1.1 million euros in the first nine month (Q1-3 2023: -0.6 million euros).

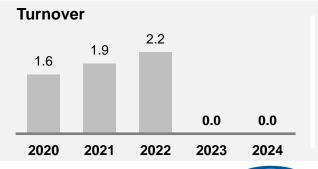
Lower rental income (following the takeover of the former leaseholder Eastprint in Saxopark Dresden) and a write-down due to the insolvency of a leaseholder in the Laserline building in Berlin reduced income from real estate holdings by -0.6 million euros and were the main reasons for this decline in earnings.

Cost items from structural and corporate costs at expected level

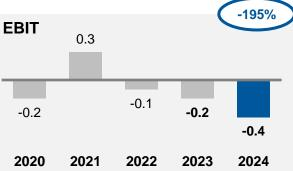
Business Segment Other Q3

in Euro millions

Structural and corporate costs and profits arising from real estate property and company investments are shown in the "other" business segment.



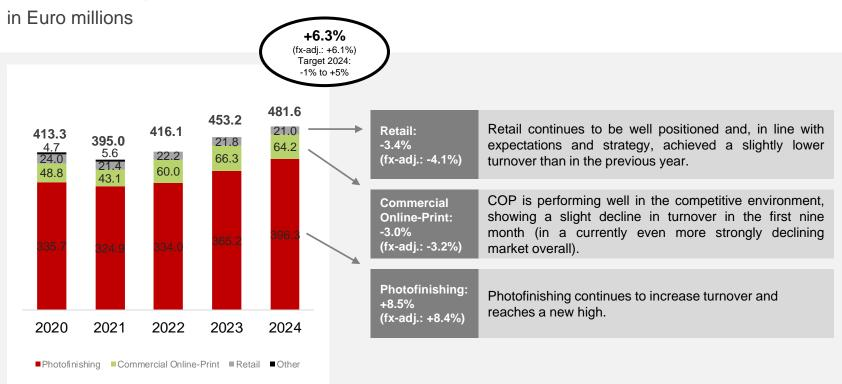
Following the divestment of futalis in December 2023, there will no longer be any turnover in the Other business segment. In accordance with IFRS 5, futalis was already removed from the income statement for the full year 2023 in the previous annual financial statements; accordingly, the previous year Q3 2023 is also no longer reported here with any turnover.



EBIT for 2023 is also reported without futalis effects. The reported EBIT contribution from the Other segment amounted to -0.4 million euros in the third quarter (Q3 2023: -0.2 million euros). Lower rental income (following the takeover of the former leaseholder Eastprint in Saxopark Dresden) and a write-down due to the insolvency of a leaseholder in the Laserline building in Berlin reduced income from real estate holdings by -0.3 million euros and were the main reasons for this decline in earnings.

» Cost items from structural and corporate costs at expected level

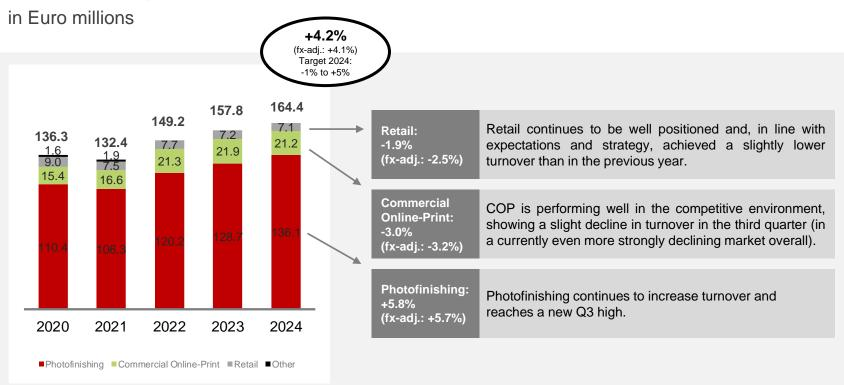
Turnover Q1-3



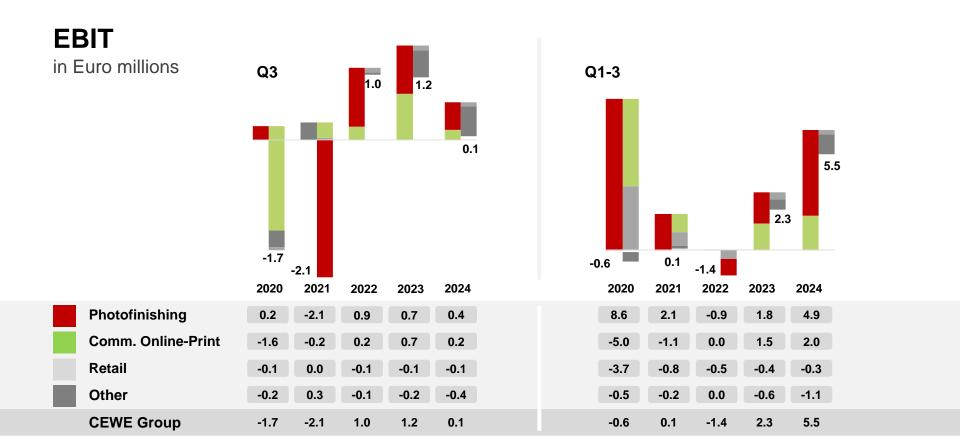
» Group turnover reaches new Q1-3 high

cewe group

Turnover Q3



» Group turnover reaches new Q3 high



[»] Q3 Group EBIT at expected level

cewe group

[»] CEWE starts Christmas quarter with +3.1 million euros earnings lead after 9 months

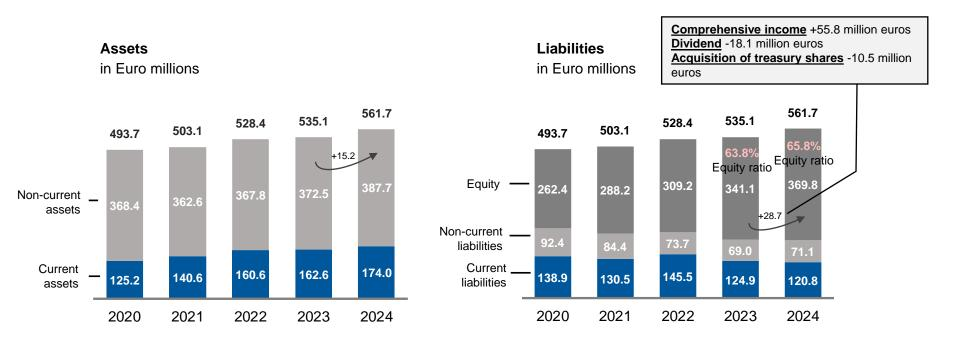
Consolidated income statement Q3

Figures in Euro millions	Q3 2023	in % of revenues	Q3 2024	in % of revenues	Δ as %	∆ as m€
Revenues	157.8	100%	164.4	100%	4.2%	6.6
Increase / decrease in finished and unfinished goods	-0.3	0%	0.0	0.0%	104%	0.3
Other own work capitalised	1.2	0.8%	1.1	0.7%	-9.5%	-0.1
Other operating income	5.6	3.5%	5.6	3.4%	1.1%	0.1
Cost of materials	-43.4	-27.5%	-42.4	-25.8%	2.1%	0.9
Gross profit	121.0	76.7%	128.8	78.3%	6.4%	7.7
Personnel expenses	-51.1	-32.4%	-54.9	-33.4%	-7.4%	-3.8
Other operating expenses	-55.7	-35.3%	-60.8	-37.0%	-9.0%	-5.0
EBITDA	14.2	9.0%	13.1	8.0%	-7.6%	-1.1
Amortisation/Depreciation	-13.0	-8.2%	-13.1	-7.9%	-0.4%	-0.1
Earnings before interest, taxes (EBIT)	1.2	0.8%	0.1	0.0%	-95.5%	-1.1
Financial income	0.1	0.0%	0.2	0.1%	-324%	0.2
Financial expenses	-0.5	-0.3%	-0.4	-0.3%	17.2%	0.1
Financial result	-0.4	-0.3%	-0.2	-0.1%	61.5%	0.3
Earnings before taxes (EBT)	0.7	0.5%	-0.1	-0.1%	-116%	-0.9

Strong growth in the PF segment (+7.4 million euros; excl. the conversion of a trading partner to commission-based billing +4.1 million euros) compensates for slight market-related decline in COP (-0.7 million euros) and reduction in Retail (-0.1 million euros) in line with strategy

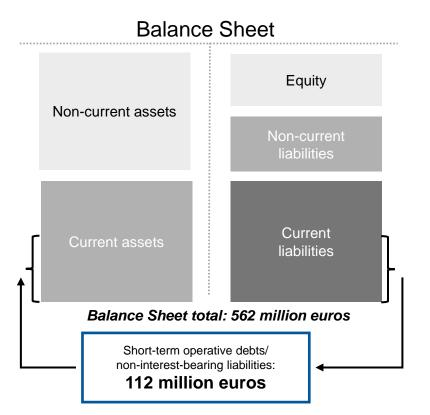
- (+) Changed sales structure (↑ PF Operations; ↓ COP; ↓ Retail) reduces cost of materials (ratio) (+) Cost of materials (ratio) improves also due to higher turnover (conversion of a trading partner to a commission model and general price increase)
- (-) Overall increase in personnel leads to a slight increase in the personnel expense (ratio)
- (-) Sales-driven increase primarily in selling expenses (higher comissions due to the change of a trading partner to comission-based biling)
 (-) Slight increase in marketing costs

Balance Sheet on 30 September

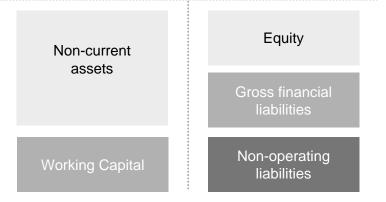


- Total Assets increased by 26.6 million euros to 561.7 million euros (+5.0%), "in line" with revenues (+4.2% in Q3, +6.3% in Q1-3)
- CEWE with a strong equity ratio of 65.8% (2023: 63.8%)

From Balance Sheet to Management Balance Sheet



Management Balance Sheet



Balance Sheet total: 450 million euros

The Balance Sheet total is reduced to capital elements "to be paid for" (by way of dividends or interest) in the management balance sheet

Management-Balance Sheet on 30 September Operating non-current assets +19.4 million euros: (+) real estate projects Comprehensive income +55.8 million euros for PF production, (+) COP Offset Production, (-) scheduled depreciation Dividend -18.1 million euros Financial assets -4.7 million euros: fair value measurement Capnamic **Capital Invested** Capital Employed Acquisition of treasury shares -10.5 million euros after successful sale of a stake Deferred tax assets +0.9 million euros in Euro millions in Euro millions **434.5** +15.5 450.0 450.0 434.5 428.3 428.3 +15.5 _ 407.5 407.5 382.5 382.5 309.2 341.1 288.2 369.8 387.7 262.4 Non-current 372.5 367.8 +28.7 362.6 assets +15.2 368.4 Gross financial Cash -16.9 liabilities +11.6 78.C Net 77.2 87.6 Non-operating Working +3.8 liabilities 42.0 42.1 Capital 40.1 -11.3 31.4 34.3 38.1 2020 2021 2022 2023 2024 2020 2021 2022 2023 2024 Other net W/C -9.2 million euros Pension accruals +2.9 million euros: change in actuarial Tax position +4.0 million euros: income tax receivables (-1.0 million euros), income tax liabilities parameters (+3.0 million euros) Deferred tax liabilities +1.0 million euros (-) Current other liabilities +4.4 million euros: personnel-related liabilities and VAT liabilities (+) Assets held for sale -0.7 million euros (previous year: futalis) Net operating W/C -2.1 million euros **Lease liabilities** -1.7 million euros: regular redemption payments Current trade payables +6.6 million euros Current financial liabilities -15.2 million euros

130

Current trade receivables -2.9 million euros

(+) Inventories +7.4 million euros (inventory build-up for the season earlier than in the previous year)

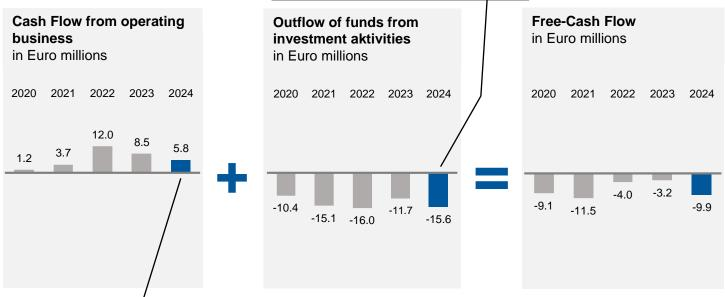
[»]Increase in operating fixed assets (+19.4 million euros) respectively equity (+28.6 million euros) raises capital employed respectively capital invested (+15.5 million euros)
cewe group

Free Cash Flow Q3

Decrease of 2.8 million euros due to:

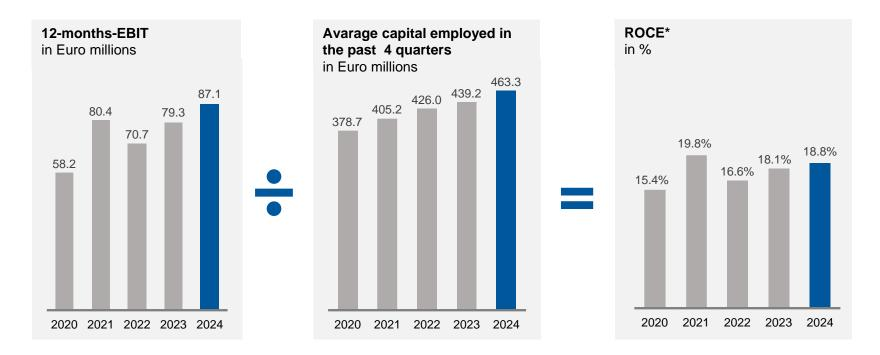
- (-) 1.7 million euros <u>earnings</u> (total EBITDA + non-cash effects)
- (+) 1.0 million euros operating net working capital (Lower increase in trade receivables and higher increase in trade payables more than offset the increase (previous year: decrease) in inventories slightly in this quarter)
- (+) 0.3 million euros other net working capital (mainly changes in VAT items)
- (-) 2.6 million euros higher (net) tax payments (tax refunds in the same quarter of the previous year and assessment-related additional payments in this quarter)
- (+) 0.2 million euros <u>interest</u> received

Increase of 3.9 million euros mainly due to payments for modernization at the Oldenburg site and operational investments in offset printing



- » Due to late corona-effects (tax refunds) higher tax payments in particular led to a decrease in operating cash flow of –2.8 million euros, with smaller effects from earnings, working capital and interest received balancing out
- » Cash outflow from investing activities increases by +3.9 million euros, due to outflows for modernization at the Oldenburg site and operational investments in offset printing
- » Thus, free cash flow below previous year at -9.9 million euros due to higher investments and tax payments

ROCE



» ROCE rises to a strong 18.8% and is thus even stronger than in the same period of the previous year

Results Q1-3: CEWE confirms targets for 2024

Targets		PY 2023	Target 2024	Change
Photos ¹	billion photos	2.39	2.3 to 2.4	-2% to +2%
CEWE PHOTO BOOK	millions	6.05	5.9 to 6.2	-2% to +2%
Operational Investments ²	million euros	53.9	60 (previously 65)	Mer
Revenue	million euros	780.2	770 to 820	-1% to +5%
EBIT	million euros	83.9	77 to 87	-8% to +4%
EBT ³	million euros	87.9	75.5 to 85.5	-14% to -3%
Earnings after tax ⁴	million euros	57.3	51 to 58	-10% to +1%
Earnings per share	euro	8.10	7.26 to 8.22	-10% to +2%

¹ The number of photos is the sum of the images with which CEWE photo products were designed and refers to all images that are used in value-added (CEWE PHOTOBOOK, calendars, wall art, greeting cards, etc.)

The range of the 2024 EBIT target reflects the uncertainty that is currently arising from general price increases and inflation.

CEWE assumes that the company will not be directly affected by the war in the Ukraine, neither on the procurement nor on the sales side.

At this point, CEWE's planning for 2024 does not take into account any effects - e.g. on consumer behavior - of the war in Ukraine extending in terms of time and/or space.

Rounding differences might occur.

² Outflows from investments in property, plant and equipment and intangible assets, netted against inflows from the sale of property, plant and equipment and intangible assets; without acquisitions/company acquisitions

³ Without subsequent valuations of equity instruments

⁴ Based on the normalized group tax rate of the previous year

This presentation contains forward-looking statements that are based on current assumptions and forecasts of the management of CEWE. Known and unknown risks, uncertainties and other factors could lead to material differences between the forward-looking statements given here and the actual development, in particular the results, financial situation and performance of our Company. The Company assumes no liability to update these forward-looking statements or to conform them to future events or developments.

All numbers are calculated as exactly as possible and rounded for the presentation. Figures may not sum to 100, because of rounding.

Contact



+49 (0) 160 633 72 12 IR@cewe.de

CEWE Stiftung & Co. KGaA Meerweg 30-32 26133 Oldenburg ir.cewe.de

Axel Weber VP, Head of IR

Dr. Olaf Holzkämper CFO

cewe group