home to go_

Steffen Schneider, CFO
















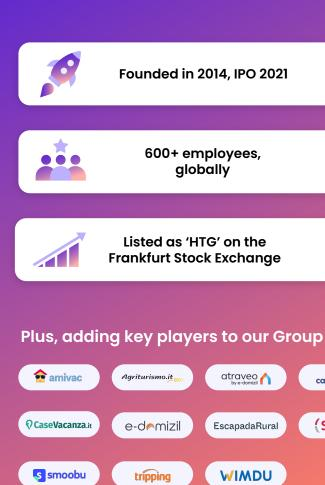


HomeToGo

The Al-powered marketplace with the world's largest selection of vacation rentals







casamundo

(SECRA

home

to go_

External views on HomeToGo: Top rankings in the industry



Handelsblatt

The best travel portals in Germany for vacation rentals

| Rang | Anbieter | Punkte | Note |
|------|--------------------------|--------|----------|
| 1 | Airbnb | 94,7 | Bester |
| 2 | Hometogo.de | 91,8 | Тор |
| 3 | Ferienhausmiete.de | 91,7 | Тор |
| 4 | E-Domizil | 91,5 | Тор |
| 5 | Casamundo.de | 91,1 | Тор |
| 6 | Tourist-online.de | 88,5 | Sehr gut |
| 7 | Bestfewo.de | 88,2 | Sehr gut |
| 8 | Fewo-direkt.de | 88,0 | Sehr gut |
| 9 | Interhome.de | 87,8 | Sehr gut |
| 10 | Interchalet.de | 85,6 | Sehr gut |
| 11 | Traum-Ferienwohnungen.de | 85,1 | Sehr gut |
| 12 | Holidu.de | 79,4 | Gut |
| 13 | Novasol.de | 79,3 | Gut |

Newsweek

America's Best Customer
Service 2024

| Parent A Category | Category | Rank | Brand | Score |
|---|---------------------|------|-------------|-------|
| Services: Transportation and Travel | Vacation Rentals | 1 🧖 | HomeToGo | 87.38 |
| Services: Transportation and Travel | Vacation Rentals | 2 | Vacasa | 87.23 |
| Services: Transportation and Travel | Vacation Rentals | 3 | Vrbo | 85.75 |
| Services: Transportation and Travel | Vacation Rentals | 4 | Airbnb | 85.56 |
| Services: Transportation and Travel | Vacation Rentals | 5 | Booking.com | 85.03 |




Source: Handelsblatt Beste Reise Portale 2023

Source: Newsweek America's Best Customer Service Rankings 2024



The fragmented vacation rental market consists of 100.000s of different websites and suppliers



















We were looking for a budget friendly place to stay and HomeToGo gave us plenty of options to compare prices with no hidden fees or restrictions.

Sabrina Galata 10 October 2022; US

















A large selection of holiday apartments and holiday homes with dogs, for every region. Fast bookings and clear. Top service.

R. Timm 17 August 2023; DE

















Seamless online booking process!...

I typically spend hours and hours attempting to find the "perfect" vacation property.

Alice Kaplan 1 August 2023; US

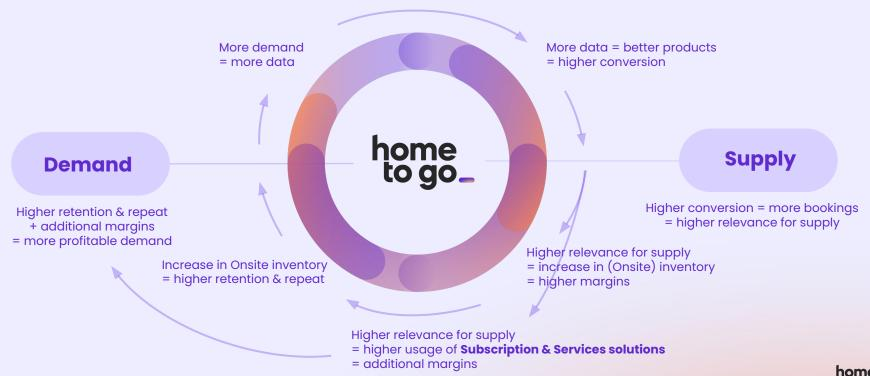








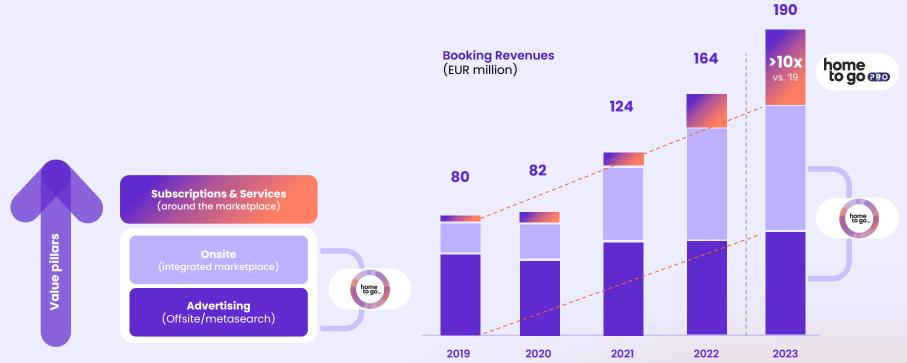
Self-reinforcing feedback loop: more Onsite supply increases repeat bookings, driving long-term growth and margins up - further accelerated by Subscription & Services



Our journey so far "Take Rate" 15+% **Subscription** home to go ero & Services (4) (around the Take Rate marketplace) ~8-15% Value segments **(4)** Take Rate ~5-8% home to go_ Offsite Offsite Offsite (metasearch) (metasearch) (metasearch) Deeper customer relationships Enabling Partners (like OTAs) with tech & supply Launched 2015 Launched 2017 Launched 2020 **Introduction 2024**



Onsite transactions in our marketplace exceeded in 2023 the size of our entire business in 2019 - while scaling Subscription, Software & Services >10x times



HomeToGo's revenue model in a nutshell





We are taking decisive and transformative steps in executing our strategy to enable our future growth





Travelers

Creating an unparalleled experience to drive repeat demand

2



Supply

Growing our global footprint and scaling diversified supply, incl. targeted M&A



Technology + Data

Further utilizing existing and developing new solutions to enable the entire alternative accommodation industry

Our Vision

making incredible homes easily accessible to everyone

For travelers, we aim to become the go_to destination for vacation rentals

By providing travelers with a **desirable**, **unparalleled and highly curated selection** of vacation rentals and **great customer experience**, we pave the way to **become the go_to destination for vacation rentals**



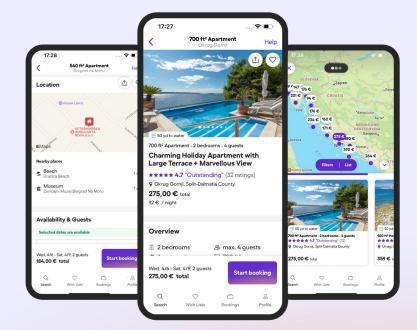
World's largest selection of vacation rentals



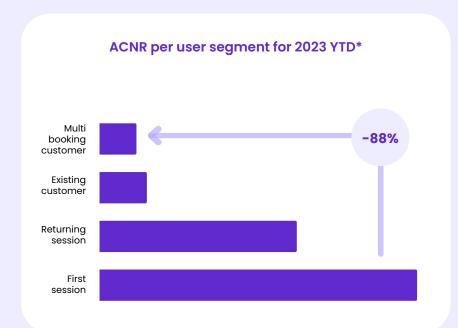
Highly curated through smart tools & machine learning

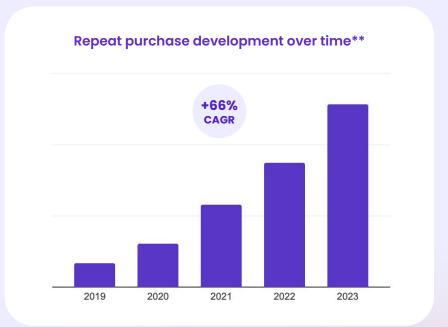


Trusted checkout & payments



An increasing brand loyalty drives efficient, profitable repeat demand







We solve market access and enable our partners to operate a successful vacation rental business

02 Supply

home to go_

Online travel agencies (OTA)

Property managers

Hosts

Access to highly attractive domestic and international travelers beyond own marketing and retention activities

Benefit from features and infrastructure such as mobile booking, payment, insurance, image beautification, natural language processing or customer service teams



Get supply, independent booking solutions + better data

Use software solutions like property or channel management

Use software solutions to list, operate or distribute



Incremental customers, commercialization, supply and data

More bookings, and can leverage HomeToGo's technology

Enable online market access via software solutions



Our solutions are



Offering a highly attractive customer base



High average basket sizes

With an average stay length of 7 days and resulting high basket size for Onsite bookings, we present an attractive channel for our Partners to ensure high revenues with low effort



Long booking windows

Average booking windows beyond 90 days allow our Partners to plan ahead and give occupancy security



Attractive customer group

HomeToGo travelers show an opportunity for high purchasing power with more than 80% of travelers being older than 35 years* and more than 39% of bookings being non-domestic




HomeToGo is a leading booking channel for many of the most relevant and best known property managers

02 Supply





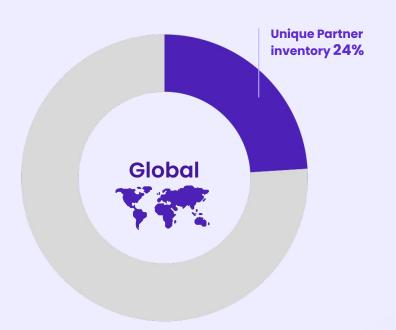




We are a crucial revenues facilitator for our most important partners

We are not dependent on large Partners - our amazing accommodations come from a variety of Partners

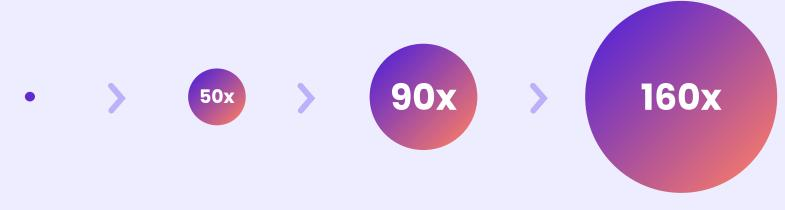
Share of unique inventory of our three largest Partners*





Our solutions and continuous efforts are constantly growing our and our Partners' success

Number of bookings placed with the Partner



2017

Partner switches to HomeToGo Onsite booking

Q1 2018

50x bookings growth compared to Q1 2017

Q12020

90x bookings growth compared to Q1 2017

Q12023

160x bookings growth compared to Q1 2017



Technology, data and AI are at the core of our business removing friction between demand and supply

15+ million

Offers in the search database from thousands of Partners



Images processed through our data pipelines



50+ million

Visits from users looking for their best accommodation



Al models

Proprietary algorithms built to solve various problems





100+

A/B experiments in production at the same time

Before & after





Always delivering our customers an amazing and targeted experience



03 Technology

Introducing HomeToGo's first _Mode





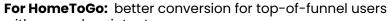
Al Mode is a highly personalized **generative Al-powered travel planner**

Now available on the HomeToGo app



For travelers: saving time and effort to book

For partners: more highly qualified leads

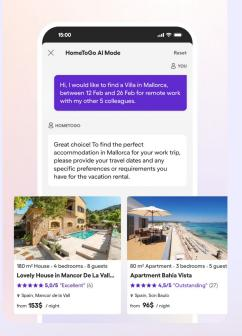


with an unclear intent



HomeToGo is the **first vacation rental focused marketplace to test and launch an AI product,** improving the entire industry's search experience

Try Al mode Al-powered travel planner



Now on the HomeToGo app



HomeToGo enters the thematic short-trip market by acquiring and merging #1 and #2 specialist providers



Joint forces

Merging the two leading specialist providers for thematic short-term stays in DACH market.

Access to HomeToGo's global reach and vacation rental inventory

→ **Drive (repeat) demand** through new demand sources and cross-/up-selling

Offering

Value-enhanced services (dining, wellness, sports, other activities), in-destination offerings and hotel stays for short trips in DACH & neighboring leisure destinations where HomeToGo already has a strong supply of vacation rentals → leverage supply

1. Super Urlaub GmbH





- Leading #1 specialist in DACH
- Offering more than 30,000 bookable travel offers
- Top-quality city breaks, wellness trips and seaside vacations

2. KMW Reisen GmbH

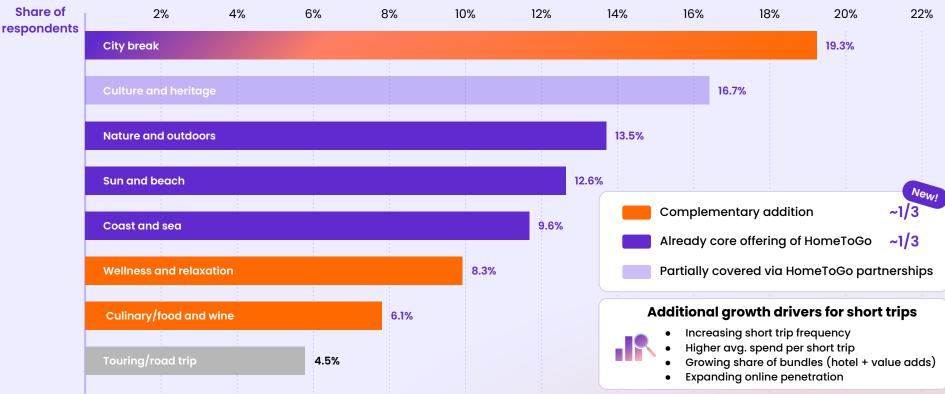
kurz-mal-weg.de

#1 für Kurzreisen

- Strongly growing #2 provider in the segment with increasing profitability
- More than 19,000 travel offers with a focus on exceptional travel experiences.



Share of Europeans planning to take leisure overnight trip domestically or in Europe in the next 6 months¹



HomeToGo_PRO



Continued success with our all-in-one SaaS solution for independent hosts: Smoobu

SMOOBU

Acquired Mar 2021

An all-in-one SaaS solution to connect self-service focused hosts more easily to our Partners







Click-and-build own website easily



Q3 2023











Strong reputation as software and integration partner loved by customers





Preferred Software Partner 2022

home

HomeToGo's Doppelgänger technology is already used by industry leading local and global partners





























Coming soon







Hosts can take the direct route to success and list on my.HomeToGo

my.hometogo.com



List your property



Easy account management



Different pricing models to choose from



Full control over bookings

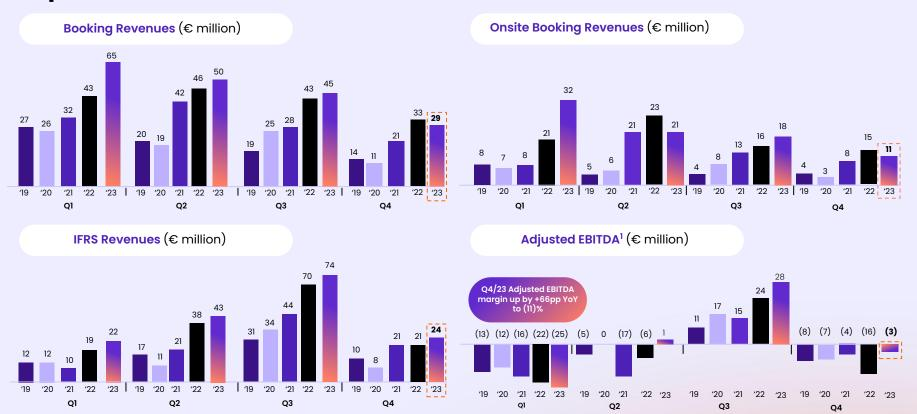


Dedicated support service

Preliminary FY/23 Financials

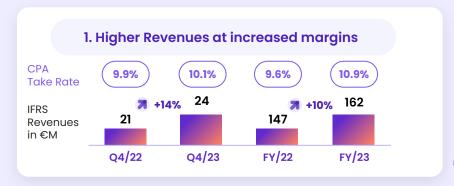


Significantly improved profitability: More than €20M Adjusted EBITDA improvement in 2023





Further improving marketing efficiency enables Adjusted EBITDA break-even

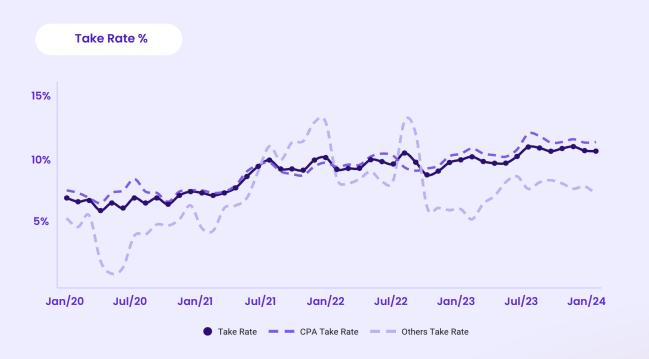


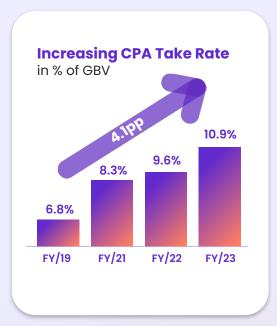






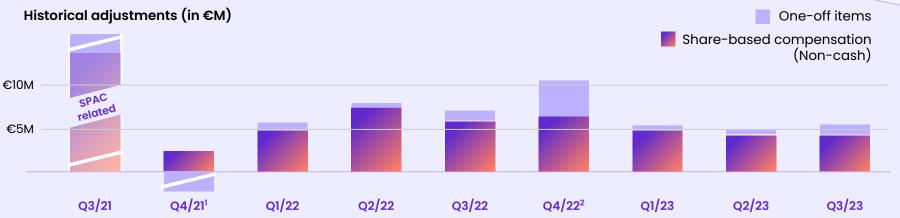
Continuous improvement of our CPA Take Rate





Full transparency on all adjustments in Adjusted EBITDA





Share-based compensation

- Current LTI program entirely equity-settled and cash-neutral
- Employees decide between restricted share units (RSU) and virtual share options (VSO)
- Fair value of grants are determined as of respective grant date and not remeasured subsequently according to IFRS 2³
- Legacy (pre-IPO) VSOP program equity-settled and partially cashsettled. Payment claims were fixed as of de-SPAC (only regular vesting) and will always be settled at €10/share why maximum number of shares required is already known

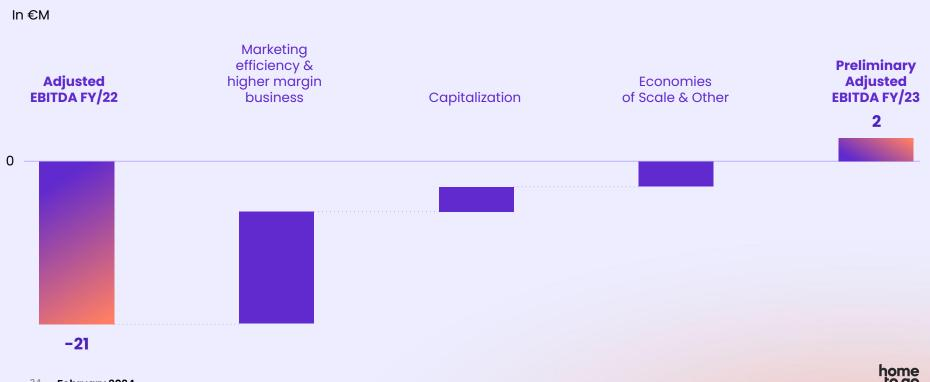
One-offs items

- Contingent payment with service condition (Deferred consideration" for seller who are now employed by HomeToGo Group)
- Transaction cost for M&A and for listing / de-SPAC process
- Reorganization & Restructuring
- Income from governmental grants
- Other non-recurring items



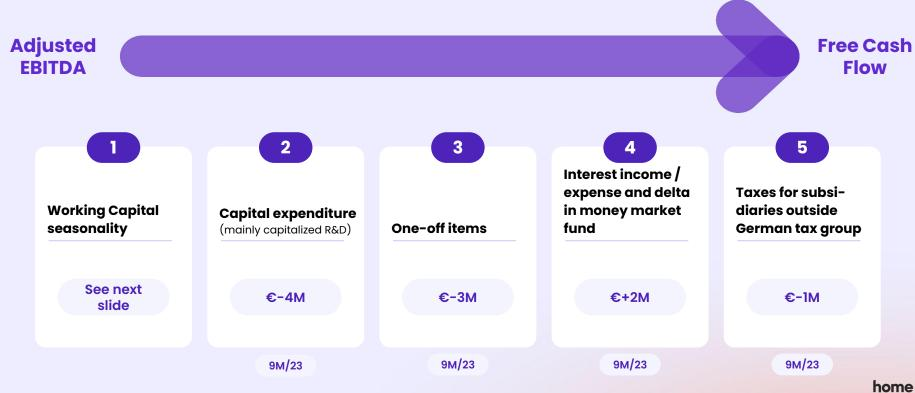
1 priority for FY/23 achieved: Reaching Adjusted EBITDA break-even

Improving Adjusted EBITDA by more than €20M in one year



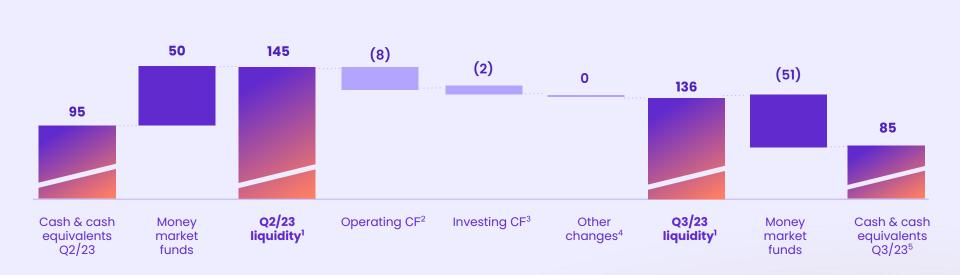
Between year-ends, there are only a few items between Adjusted EBITDA and Free Cash Flow



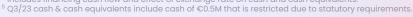


High cash position despite payouts made to hosts in Q3/23, with more cash conversion from receivables expected in Q4/23 as already noticed in October





⁴ Includes financing cash flow and effect of exchange rate on cash and cash equivalents.





Both Q2/23 and Q3/23 liquidity include investments into other highly liquid short-term financial assets.

² Operating cash flow includes outflows in the amount of €23M for traveler advance payments collected as part of payment services for hosts.

³ Includes only cash flows from investments in fixed and intangible assets.

We surpassed our FY/23 Adjusted EBITDA guidance and reached the upper end of our IFRS Revenues and Booking Revenues guidance

FY 2023 Guidance



¹ Non-GAAP operating metric to measure performance that is defined as the net Euro value of bookings before cancellations generated by transactions on the HomeToGo platforms in a reporting period (CPA, CPC, CPL and Subscriptions & Services)



²Onsite Share is defined as ratio of Onsite CPA Booking Revenues to Booking Revenues excluding Booking Revenues from Subscriptions & Services that measures the penetration of our Partner base with our Onsite Product.

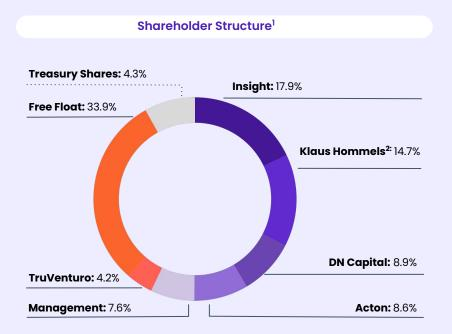
³ Adjusted for expenses for share-based compensation and expected non-operating one-off items for FY/2023

⁴ Stated figures are preliminary and unaudited and may be subject to change

APPENDIX



The HomeToGo Share



| Share Information | | | | |
|--|--|--|--|--|
| Ticker symbol | HTG | | | |
| Type of Shares | Class A Shares (Public Shares) and Class B Shares (Founder Shares) | | | |
| Stock Exchange | Frankfurt Stock Exchange | | | |
| Market Segment | Regulated Market (Prime Standard) of the Frankfurt Stock Exchange | | | |
| First Day of Trading | September 22, 2021 | | | |
| Total Number of Shares Outstanding | 121,738,400 (117,155,067 Class A Shares and 4,583,333 Class B Shares) | | | |
| Total Number of Issued Shares | 127,138,982 (122,555,649 Class A Shares and 4,583,333 Class B Shares) | | | |
| Issued Share Capital | € 2,441,068.45 | | | |

HomeToGo Investor Relations Contact

Sebastian Grabert, CFA



Director IR & Corporate Finance sebastian.grabert@hometogo.com

Team Contact

T: +49 157 501 63731 HomeToGo SE | 9, rue de Bitbourg, L-1273 Luxembourg


IR@hometogo.com https://ir.hometogo.de/

Carsten Fricke, CFA



Senior Investor Relations Manager carsten.fricke@hometogo.com

Office Location



HomeToGo GmbH Pappelallee 78/79 10437 Berlin

IR@hometogo.com https://ir.hometogo.de/













from **836 €** per night

Book directly on HomeToGo

499 m² Villa · 6 bedrooms · 14 guests Modern Villa in Ždrelac with Sp 5.0 ★★★★ (1 rating)

Ždrelac, Zadar County

Details

Scan Me





home to go_

Disclaimer

Forward-Looking Statements

This Presentation contains certain forward-looking statements, including statements regarding HomeToGo's future business and financial performance. These forward-looking statements generally are identified by the words "believe," "project," "expect," "anticipate," "estimate," "intend," "strategy," "future," "opportunity," "plan," plan," "may," "should," "will," "would," "will be," "will continue," "will likely result," and similar expressions. These forward-looking statements reflect, at the time made, HomeToGo's beliefs, intentions and current targets/aims concerning, among other things, HomeToGo's results of operations, financial condition, liquidity, prospects, growth and strategies. Forward-looking statements include statements regarding: objectives, goals, strategies, outlook and growth prospects; future plans, events or performance and potential for future growth; liquidity, capital resources and capital expenditures; economic outlook and industry trends; developments of HomeToGo's markets; the impact of regulatory initiatives; and the strength of HomeToGo's competitors. Forward-looking statements involve risks and uncertainties because they relate to events and depend on circumstances that may or may not occur in the future. The forward-looking statements in the Presentation are based upon various assumptions, many of which are based, in turn, upon further assumptions, including without limitation, management's examination of historical operating trends, data contained in HomeToGo's records and other data available from third parties. Although HomeToGo believes that these assumptions were reasonable when made, these assumptions are inherently subject to significant known and unknown risks, uncertainties, contingencies and other important factors which are difficult or impossible to predict and are beyond its control. Forward-looking statements are not guarantees of future performance and such risks, uncertainties, contingencies and other important factors could cause the actual outcomes and the results of operations, financial condition and liquidity of HomeToGo or the industry to differ materially from those results expressed or implied in the Presentation by such forward-looking statements. No representation or warranty is made that any of these forward-looking statements or forecasts will come to pass or that any forecast result will be achieved. Undue influence should not be given to, and no reliance should be placed on, any forward-looking statement. No statement in the Presentation is intended to be nor may be construed as a profit forecast. It is up to the recipient to make its own assessment of the validity of any forward-looking statements and assumptions. No liability whatsoever is accepted by HomeToGo or any of HomeToGo's Representatives or any other person in respect of the achievement of such forward-looking statements and assumptions.

Use of Non-IFRS Measures

The Presentation includes certain financial measures (including on a forward-looking basis) that have not been prepared in accordance with International Accounting Standards Board ("IFRS"). These non-IFRS measures are an addition, and not a substitute for or superior to, measures of financial performance prepared in accordance with IFRS and should not be considered as an alternative to net income, operating income or any other performance measures derived in accordance with IFRS. HomeToGo believes that these non-IFRS measures of financial results (including on a forward-looking basis) provide useful supplemental information to investors about HomeToGo. These projections are for illustrative purposes and should not be relied upon as being necessarily indicative of future results. Metrics that are considered non-IFRS financial measures are presented on a non-IFRS basis without reconciliations of such forward looking non-IFRS measures due to the inherent difficulty in forecasting and quantifying certain amounts that are necessary for such reconciliation. They are subject to inherent limitations as they reflect the exercise of judgments by management about which expenses and income are excluded and included in determining these non-IFRS financial measures. In order to compensate for these limitations, management presents non-IFRS financial measures in connection with IFRS results. In addition, other companies may calculate non-IFRS measures differently, or may use other measures to calculate their financial performance, and therefore, HomeToGo's non-IFRS measures may not be directly comparable to similarly titled measures of other companies.

Financial Information

This Presentation contains unaudited financial information for HomeToGo, which may be subject to change.

