

Anyone. Anything. Anywhere. Anytime.



20-22 January 2020, Frankfurt



Important Notice

This presentation as well as any information communicated in connection therewith (the "Presentation") contains information regarding TeamViewer AG (the "Company") and its subsidiaries (the Company, together with its subsidiaries, "TeamViewer"). It is being provided for informational purposes only and should not be relied on for any purpose and may not be redistributed, reproduced, published, or passed on to any other person or used in whole or in part for any other purpose.

Certain statements in this presentation may constitute forward looking statements. These statements are based on assumptions that are believed to be reasonable at the time they are made, and are subject to significant risks and uncertainties, including, but not limited to, those risks and uncertainties described in TeamViewer's disclosures. You should not rely on these forward-looking statements as predictions of future events and we undertake no obligation to update or revise these statements. Our actual results may differ materially and adversely from any forward-looking statements discussed in these statements due to several factors, including without limitation, risks from macroeconomic developments, external fraud, lack of innovation capabilities, inadequate data security and changes in competition levels.

This presentation may include supplemental financial measures-not clearly defined in the applicable financial reporting framework-that are or may be alternative performance measures (non-IFRS measures). TeamViewer's financial position, financial performance and cash flows should not be assessed solely based on these alternative supplemental financial measures. Under no circumstances do they replace the performance indicators presented in the consolidated financial statements and calculated in accordance with the applicable financial reporting framework. The calculation by other companies that report or describe similarly titled alternative performance measures may vary despite the use of the same or similar terminology.

The Company undertakes no obligation, and does not expect to publicly update, or publicly revise, any forward-looking statement, whether as a result of new information, future events or otherwise. All subsequent written and oral forward-looking statements attributable to it or to persons acting on its behalf are expressly qualified in their entirety by the cautionary statements referred to above and contained elsewhere in this Presentation.





Agenda







Introduction To TeamViewer



PLATFORM

- Business critical connectivity platform
- ~100% SaaS
 (software as a service)
 business model
- ~340m annually active devices (1)
- Net revenue retention rate 103% 2019 (2)



GLOBAL

- ~€10bn global TAM as of 2018
- Active in ~180 countries
- >800 employees (3) across **15 offices**
- Worldwide network with >1,000 routers across 81 locations



STRONG GROWTH

- Accelerating paying subscriber growth of 72% YoY (4)
- 24% TAM (total addressable market) growth from 2018-2023
- Expanding use cases
- Multiple levers for growth



ATTRACTIVE ECONOMICS

- No geographic, customer or vertical concentration
- >467k subscriptions (4)
- Scalable with gross profit margin >90% (5) and CLTV / CAC >30x (6)



SUPERIOR FINANCIALS

- FY 2019 Billings: €325m (4) +41% YoY ahead of guidance; Americas FY 2019 Billings +59% YoY (4)
- Customers with ACV above €10k at 698 (4) by end of FY 2019, +67% YoY
- Cash EBITDA margin >50% (3)
- Cash conversion >90% (7)

- 1. A device which reported any activity type within 12 month
- 2. LTM Q3 2019; Net revenue retention rate = 1 net value churn (gross value churn expansion); gross value churn as billings lost from customers that had an invoice in LTM-1 but not in LTM
- 3. 9M 2019
- 4. Preliminary figure as of 13 January 2020, subject to audit
- 5. 9M 2019; Gross profit margin excluding D&A and non-recurring COGS $\,$
- 6. FY 2018; CLTV, the expected customer lifetime value, defined as (annual recurring billings (ARB) per customer * gross margin) / gross value churn; CAC, the customer acquisition cost, defined as sales & marketing costs / # new customers
- 7. Cash Conversion defined as Pre-tax FCF / Cash EBITDA; Pre-tax FCF defined as Cash EBITDA less capital expenditure and adjusted for change in net working capital





We Have An Experienced And Highly Motivated Team To Deliver





Gautam Goswami Chief Marketing Officer



Roger Illing Executive Vice President Enterprise EMEA



Finn Faldi President TeamViewer Americas



Alfredo Patron Executive Vice President Business Development



Rebecca Keating Senior Vice President Human Resources

CORPORATE



Karl Markgraf Chief Operations Officer



Dr. Mike Eissele Chief Technology Officer

MARKETING AND SALES











Industry Insights



+170 Years of Relevant Experience for Management



35/65 Female / Male Workforce



TECHNOLOGY AND INFRASTRUCTURE



70+ **Nationalities**



Years of Experience





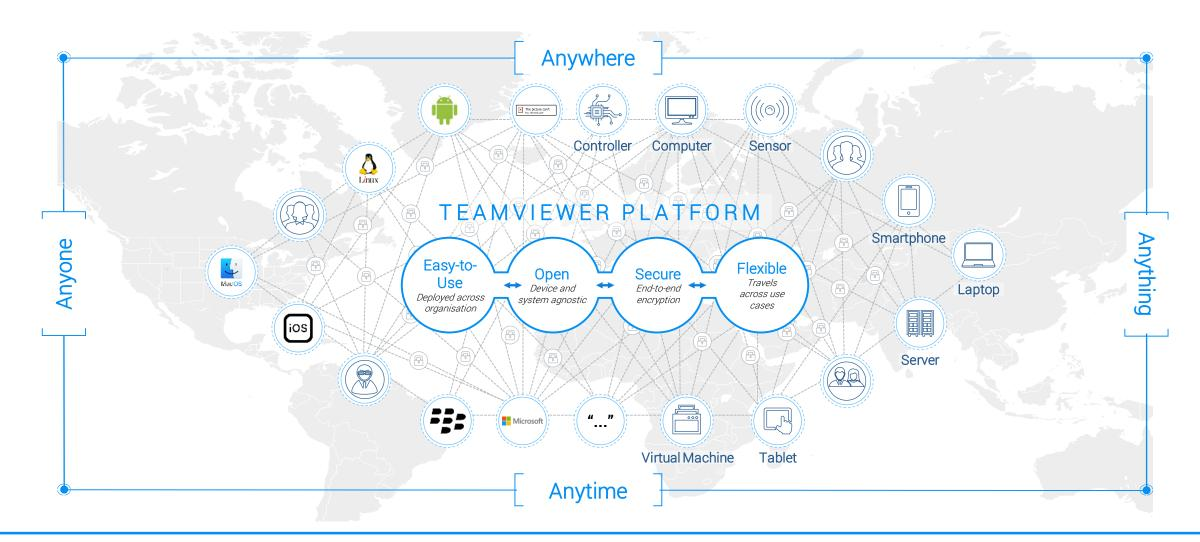
Agenda







We Deliver Business Connectivity Across The Enterprise







Remote Connectivity Has Become Business Critical

DIGITAL TRANSFORMATION



Digital transformation market size by 2023

IOT & AI



Total IoT endpoint hardware spending

FUTURE OF WORK



Employees globally work outside main office headquarters at least 2.5 days a week

ROBOTICS & AUTOMATION



\$210bn

Worldwide spending on robotics systems & drones in 2022

DEVICE & APPLICATION PROLIFERATION



24

Average number of devices and connections per household in North America by 2022

CARBON FOOTPRINT REDUCTION



40%

EU's target to reduce greenhouse gas emissions by 2030 compared to 1990

Anyone

Anything

Anywhere

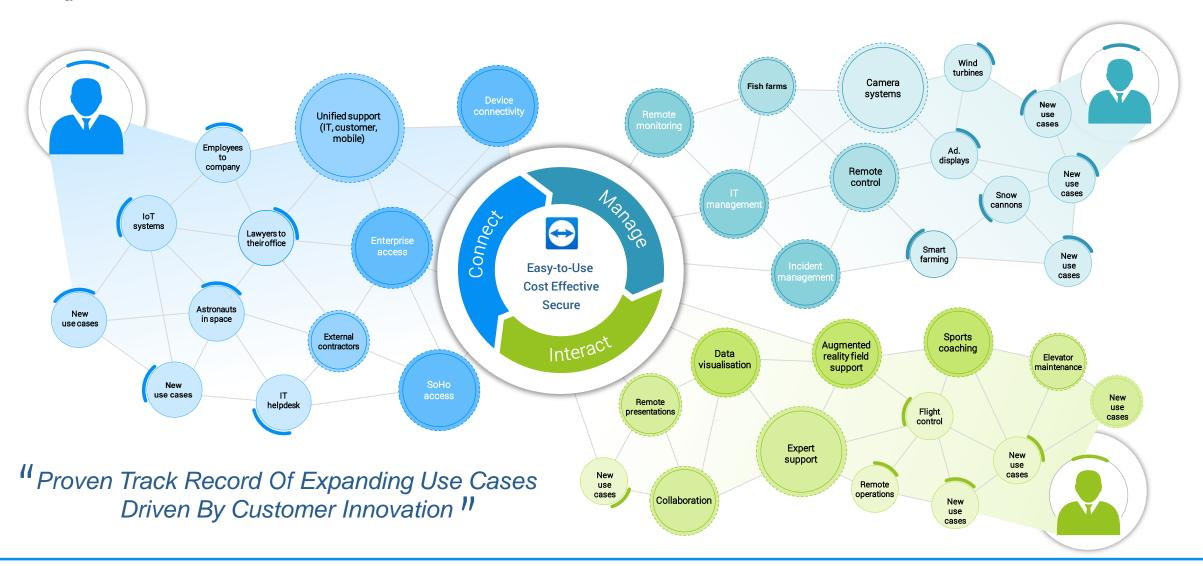
Anytime

Source: Company information based on third-party market study and publicly available information, Cisco VNI, IDC, IWG, MarketsandMarkets





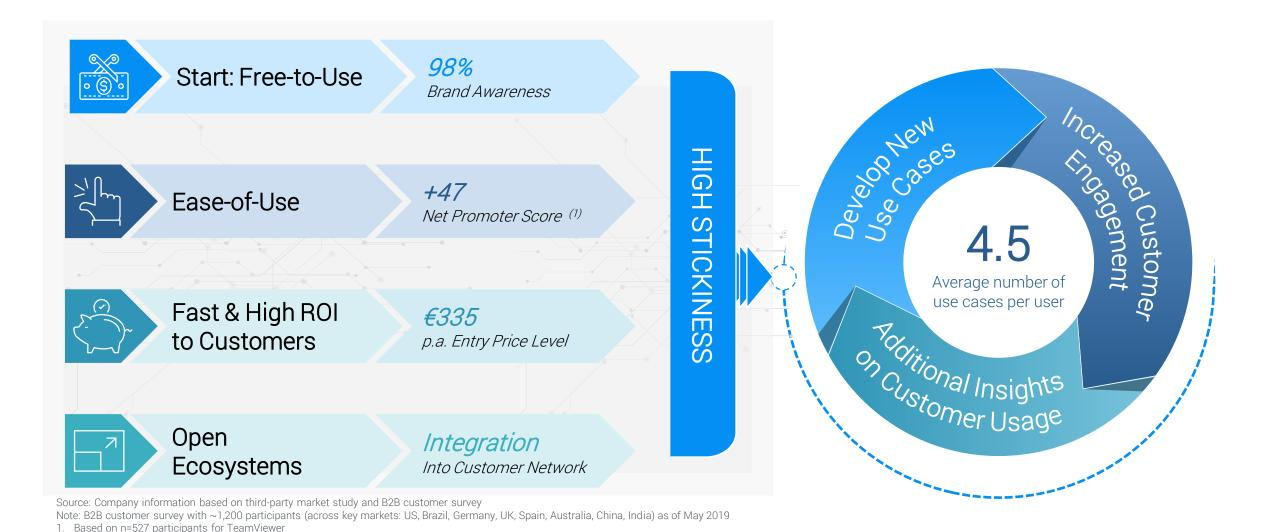
TeamViewer Enables To Connect, Manage And Interact In Any Way







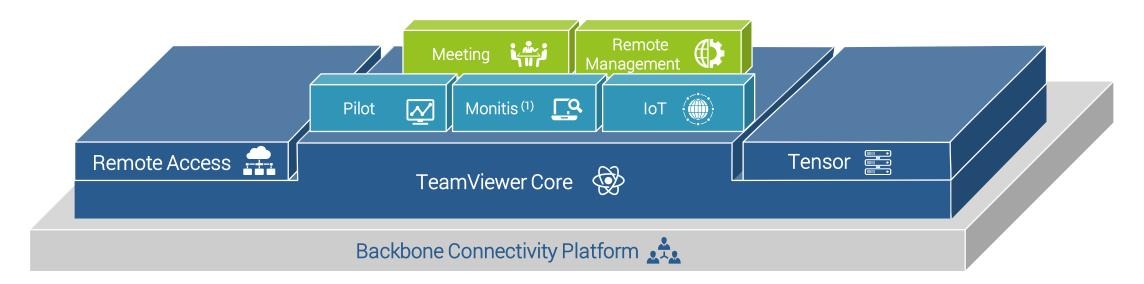
Our Offering Is Highly Valued By Our Users And Customers







We Operate On A Modular And Highly Scalable Technology Stack ...





Large and Rapid Network (2) ~1.000 routers



100% Cloud Massively scalable infrastructure



Zero knowledge-based principle



High Security Standard Two-factor authentication and end-to-end encryption



Highest Quality 5-star quality seal (3)



Reliable ~99.9% uptime⁽⁴⁾



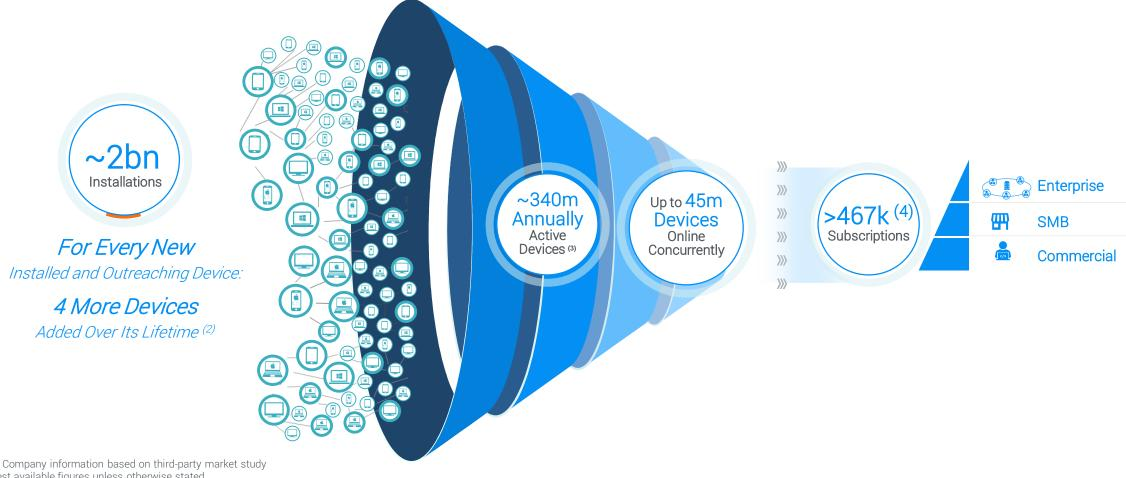
Low Latency Strong connection across high and low bandwidth

- 1. Illustrative only, Monitis is running on a different technology stack
- 2. Referring to remote connection networks
- 3. As defined by Federal Association of IT Experts and Reviewers, with 5-stars being the highest possible
- 4. June 2019 YTD





... With A Large & Growing Installed Base With Potential For **Future Conversion** (1)



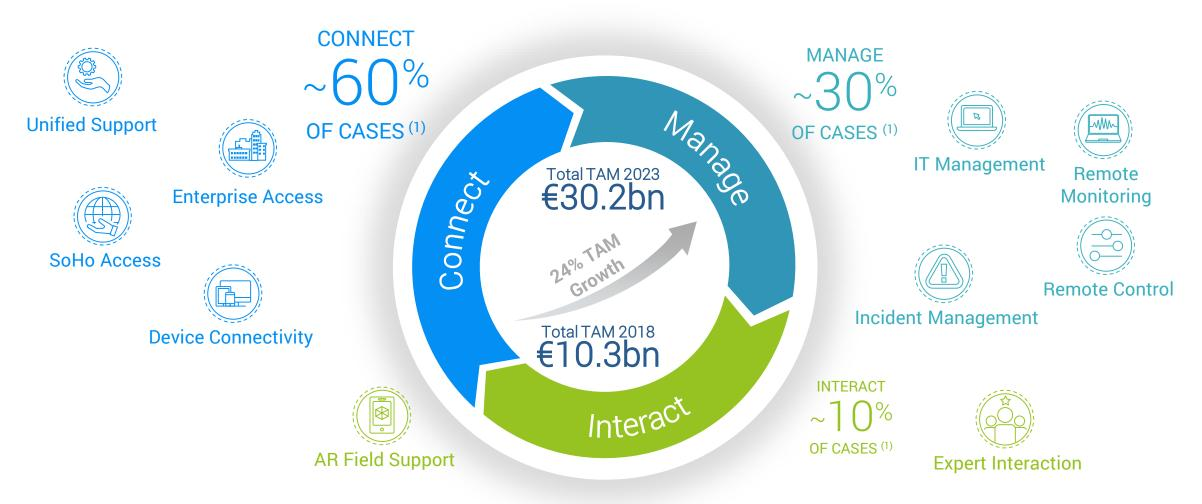
Source: Company information based on third-party market study

- 1. Latest available figures unless otherwise stated
- 2. On average a single added device that established a connection once (outreaching) results in 4 more devices installing TeamViewer software as of April 2019
- 3. A device which reported any activity type within 12 months as of December 2018
- 4. Preliminary figure as of 13 January 2020, subject to audit





The Broad Array Of Use Cases Across All Three Categories Comprised A €10 Billion TAM Already In 2018



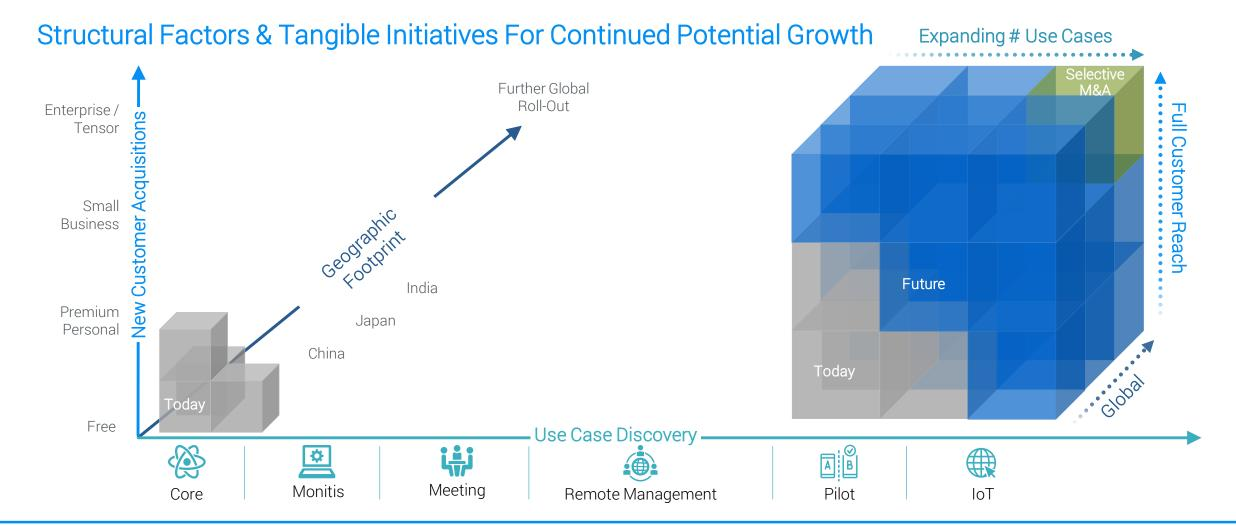
Source: Company information based on third-party market study



^{1.} Current distribution of use cases deployed by TeamViewer users; n=506 with total number of use cases deployed of 2,054



We Have A Clear Strategy To Penetrate Our TAM: Tangible Growth Initiatives Along Three Dimensions







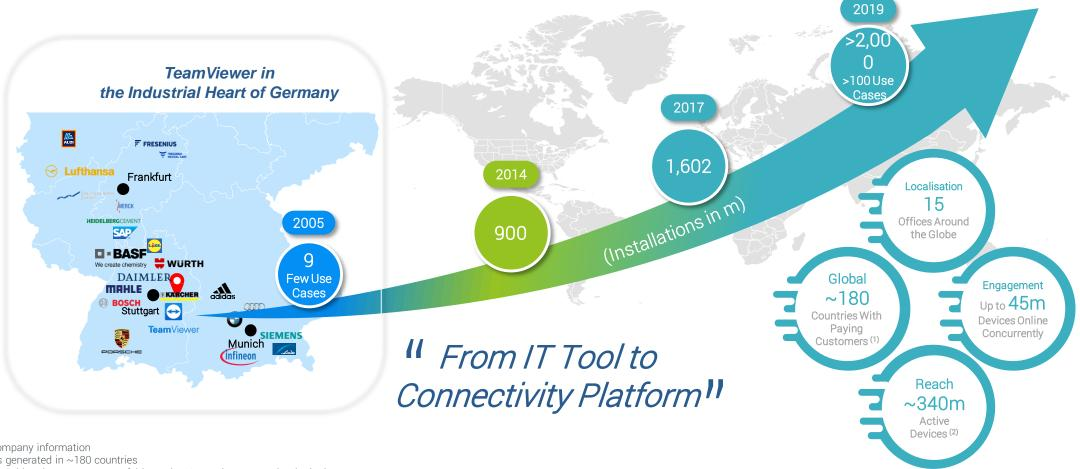
Agenda







In Just Over 14 Years, We Developed From A Local Single-Use Application...



- 1. Billings generated in ~180 countries
- 2. Devices with at least one successful incoming / outgoing connection in the last year





...Into A Global Open Connectivity Platform Delivering Significant Business Value Across A Multitude Of Use Cases



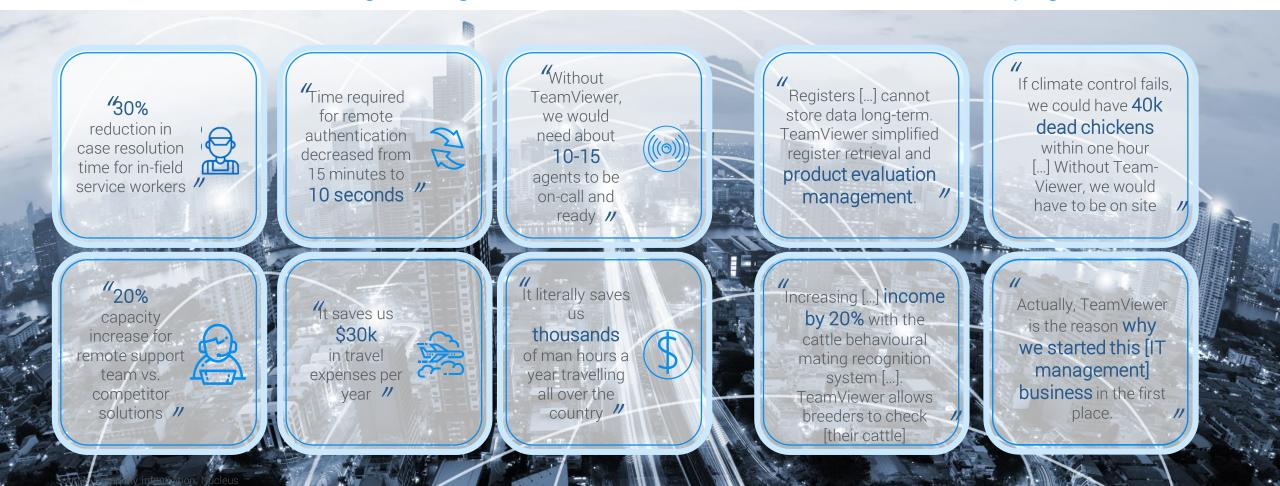




Creating Significant Value For Our Customers

Cost Savings Driving ROI

New Business Models Helping Revenues Grow








Our Platform Is Flexible To Support Customers With Highest Expectations Across A Wide Array Of Industries













Powering A Global IT Helpdesk



TeamViewer Solution

- Solution for centralised internal IT support
- Scalable architecture and highest security standards
- Open platform enables support of customers

Customer Situation

- Manufacturer with locations in 7 countries
- Need for reliable, safe, and cost-effective IT support from centralised IT helpdesk for all countries

Challenge

- International expansion requires a scalable solution
- Occasional external customer support provided by an internal helpdesk



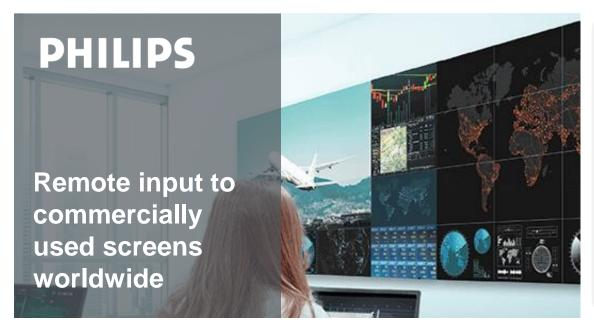
"We are very happy with TeamViewer. The software lets us handle support cases efficiently" "Unlike before, we now enjoy stable connections every time, which has allowed us to cut the support cost by 20 percent"

"With TeamViewer, we feel wellequipped to handle further growth, including on the IT support side"





Centralising Digital Signage Management



TeamViewer Solution

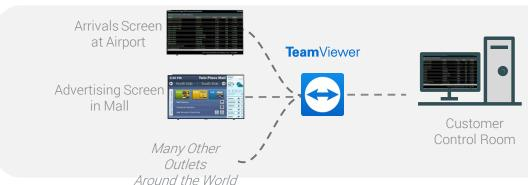
- Single platform for Philips clients to manage their professional signage screens worldwide
- Pre-installed on many screens by default

Customer Situation

- Philips needs solution for its customers to access commercial screens
- Screens used for wide array of applications

Challenge

- Signage screens distributed worldwide, partially in limited bandwidth locations
- 24/7 access needs to be ensured in all locations



"We have embedded [...] TeamViewer in all our signage screens" "You have total control of what is happening [on the screen] everywhere in the network globally."

"We can change picture content anywhere across the globe"





Enabling Smart Agriculture & Farming



TeamViewer Solution

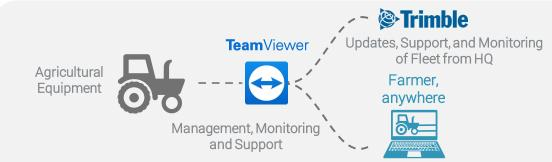
- Pre-installed on Trimble devices for remote fleet management and monitoring from factory
- Broad remote management capabilities for farmers

Customer Situation

- Agricultural equipment geographically dispersed, oftentimes in remote regions
- Functioning equipment is business critical

Challenge

- Smart farming equipment increasingly complex requiring frequent technical support
- Increasing data intensity of smart farming methods



""We were really
ecstatic when we
found out that Trimble
had partnered with TV
[...] We were just able
to log in remotely"

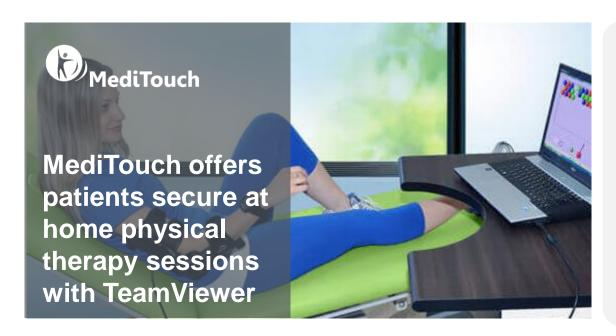
"With TeamViewer customers did not have to explain what they are seeing [on their equipment]"

"He logged in from Ottawa which is a 1.5 hour drive away and fixed [the connectivity issue]"





Powering Remote Physical Therapy



TeamViewer Solution

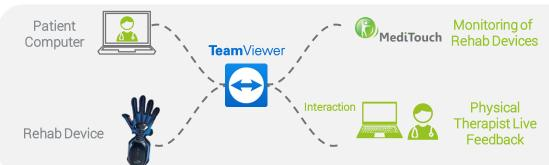
- Tele-rehabilitation solution allowing therapist to see and interact with / give feedback to patient
- Monitoring of specialised therapy devices

Customer Situation

- MediTouch requires interact solution to make disruptive tele-rehabilitation possible
- Rehab devices create data and need to be monitored

Challenge

- Patients with different operating systems / devices at home dispersed across country
- Highest security requirements given data sensitivity



"We needed to be able to see the patients and adjust the rehabilitation in real time"

"After we did a trial with TeamViewer we realised it fits our exact needs"





Agenda





Key Financial Highlights



Fully Transitioned Subscription Model

~100% SaaS



Strong Visibility

>103% Net Revenue Retention Rate (1)



Sustainable And Accelerating Growth

+41% Billings Growth in FY2019 (2)



Highly Profitable and Scalable Business

>90% Gross Profit Margin (3) >50% Cash EBITDA Margin (4)



Superior Unit Economics

>30x CLTV / CAC (5)



Strong Cash Conversion

>90% Cash Conversion (6)

- 1. LTM Q3 2019; Net revenue retention rate = 1 net value churn (gross value churn expansion); gross value churn as billings lost from customers that had an invoice in LTM-1 but not in LTM
- 2. Preliminary figure as of 13 January 2020, subject to audit
- 3. 9M 2019; Gross profit margin excluding D&A and non-recurring COGS
- 4. 9M 2019
- 5. FY 2018; CLTV, the expected customer lifetime value, defined as (annual recurring billings (ARB) per customer * gross margin) / gross value churn; CAC, the customer acquisition cost, defined as sales & marketing costs / # new customers
- 6. Cash Conversion defined as Pre-tax FCF / Cash EBITDA; Pre-tax FCF defined as Cash EBITDA less capital expenditure and adjusted for change in net working capital





Highly Efficient Customer Acquisition Resulting In Outstanding Unit Economics



Note: Figures as of 2018A

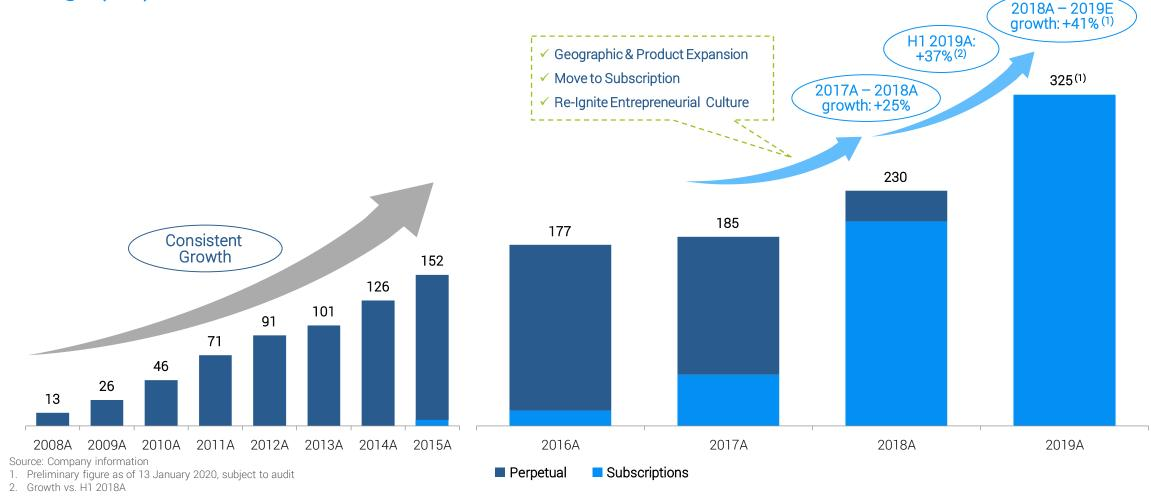


^{1.} Billings from incremental Up-sells to higher value products + Cross-sales of add-ons / additional products to existing subscribers



Strong Growth Track Record Now Accelerating After Shift To Subscription

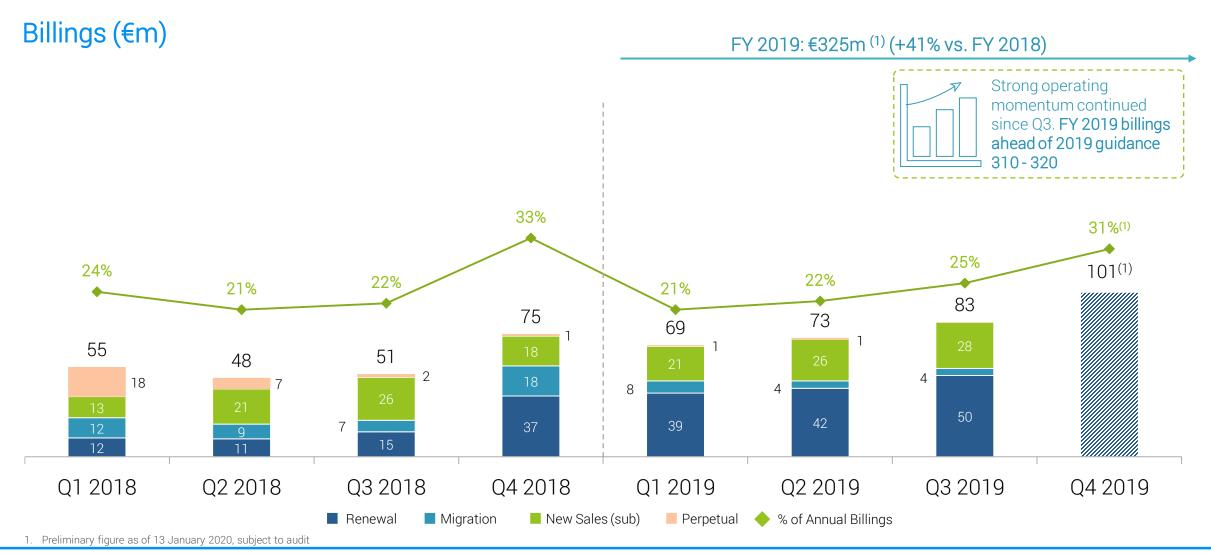
Billings (€m)







Billings Ahead Of 2019 Guidance







Q4 2019 Regional Billings Update



Billings (1) (€m)





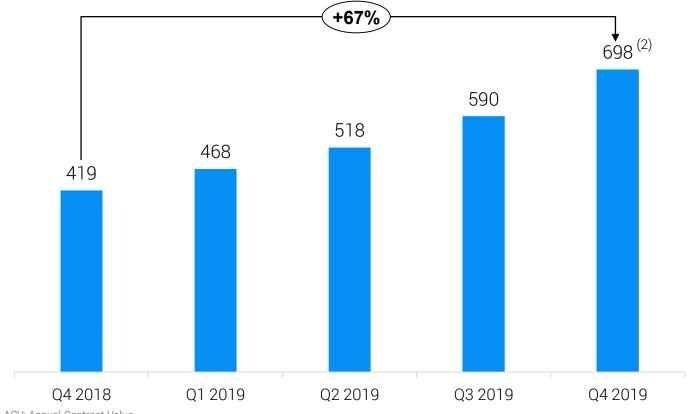




Continuous Growth in Enterprise Segment



Customers With ACV (1)**Above €10k (any product)**





- 1) Retail: **€201k** (Upsell)
- Others: €201k
 (New Sales)
- 3) Consumer goods: €115k(Renewal)



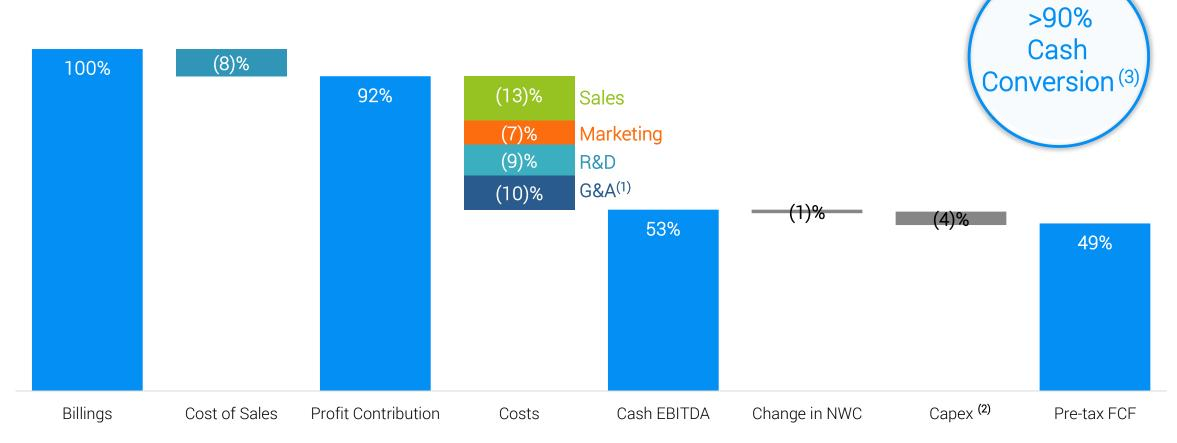
^{1.} ACV: Annual Contract Value

^{2.} Preliminary figure as of 13 January 2020, subject to audit



Unique Financial Model ...

Billings to FCF Bridge (9M 2019)



^{1.} G&A includes other income, other expenses and bad debt expenses



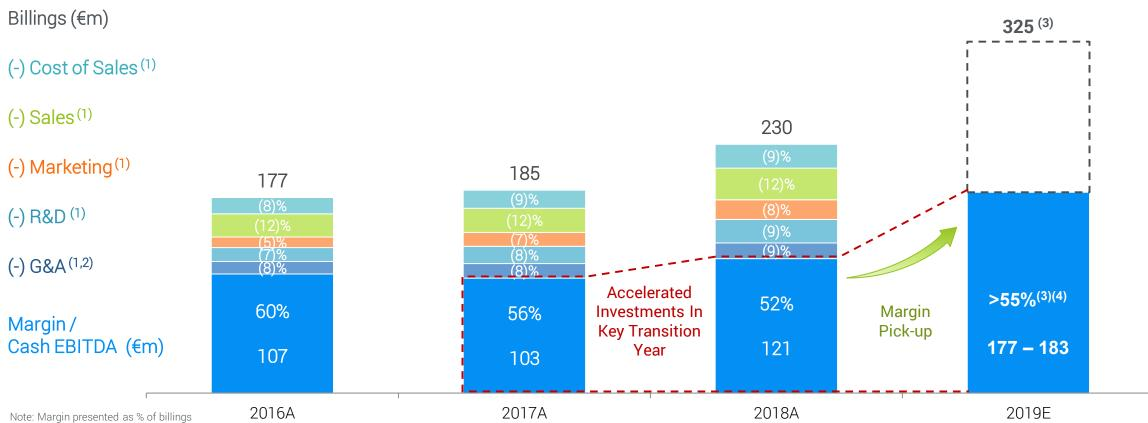
^{2.} NAL capex (€1,3) not yet included

^{3.} Cash Conversion defined as Pre-tax FCF / Cash EBITDA; Pre-tax FCF defined as Cash EBITDA less capital expenditure and adjusted for change in net working capital



... With Significant Scale Effects Going Forward

Billings To Cash EBITDA Bridge

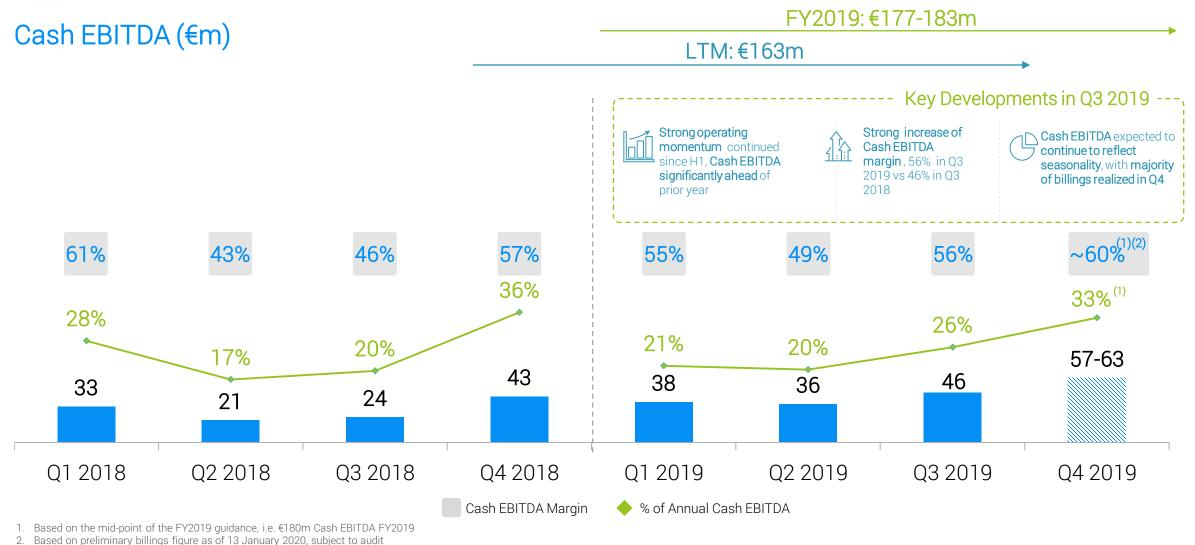


- 1. Costs excl. D&A and specific non-recurring items
- 2. Includes other expense / income and impairment allowance
- 3. Based on preliminary billings figure as of 13 January 2020, subject to audit
- 4. Based on the mid-point of the FY2019 guidance, i.e. €180m Cash EBITDA FY2019





Cash EBITDA is expected in the mid range of 2019 guidance







			FY 2018	FY 2019 Guidance	FY 2019 Preliminary Figures
Billings	Billings		€230m	€310 – 320m	€325m ⁽¹⁾
	% Y-o-y Growth		+25%	35 – 39% growth	41% growth ⁽¹⁾
	Renewal (Net Retention)		Over 100%	Marginally above 100%	1
	Revenue		€258	€386 – 391m	Will be published with TeamViewer's full year results 2019 (unaudited) on February 10, 2020
	Cash EBITDA	÷; 6	€121m	€177−183m	

^{1.} Preliminary figure as of 13 January 2020, subject to audit







Financial Calendar 2020

January 21 Frankfurt, German Corporate Conference, (IR only)

UniCredit & Kepler Cheuvreux, 21-22 January 2020

February 10 Preliminary Full-Year 2019 Results (unaudited)

February 11 San Francisco, Technology and Internet Conference,

Goldman Sachs, (11-12 February 2020)

March 26 Annual Report 2019

May 12 Q1 2020 Quarterly Statement

May 29 Annual General Meeting, Stuttgart

Investor Relations Contact

Carsten Keller

Head of IR & Capital Markets

carsten.keller@teamviewer.com

+49 151 1941 7780

