# **ZEAL Network SE** Investor Call Half-Year Report as of 30/06/18 London, 02 August 2018

### **Important Notice**

This presentation has been produced by ZEAL Network SE (the "Company") and is furnished to you solely for your information and may not be reproduced or redistributed, in whole or in part, to any other person.

This document contains certain forward-looking statements relating to the business, financial performance and results of the Company and/or the industry in which the Company operates. Forward-looking statements concern future circumstances and results and other statements that are not historical facts, sometimes identified by the words "believes", "expects", "predicts", "intends", "projects", "plans", "estimates", "aims", "foresees", "anticipates", "targets", and similar expressions. The forward-looking statements contained in this presentation, including assumptions, opinions and views of the Company or cited from third party sources, are solely opinions and forecasts, which are uncertain and subject to risks. A multitude of factors can cause actual events to differ significantly from any anticipated development. The Company does not guarantee that the assumptions underlying such forward-looking statements are free from errors, nor does it accept any responsibility for the future accuracy of the opinions expressed in this presentation or the actual occurrence of the forecasted developments.

No representation or warranty (express or implied) is made as to, and no reliance should be placed upon, any information, including projections, estimates, targets and opinions contained herein, and no liability whatsoever is accepted as to any errors, omissions or misstatements contained herein, and, accordingly, none of the Company or any of its subsidiary undertakings or any of such person's officers or employees accepts any liability whatsoever arising directly or indirectly from the use of this document.

By accepting this presentation, you acknowledge that you will be solely responsible for your own assessment of the market and the market position of the Company and that you will conduct your own analysis and be solely responsible for forming your own view of the potential future performance of the Company's business.


This document does not constitute or form part of, and should not be construed as, an offer or invitation to subscribe for or purchase any securities, and neither this document nor anything contained herein shall form the basis of, or be relied upon in connection with, any offer or commitment whatsoever.

This presentation is relevant as of 2nd August 2018. Neither the delivery of this presentation nor any further discussions of the Company with any of the recipients, shall, under any circumstances, create any implication that there has been no change in the affairs of the Company since such date.

This presentation is neither an offer for sale of securities nor an offer for purchase of securities. Securities may not be offered nor sold in the United States absent registration or an exemption from registration under the U.S. Securities Act of 1933, as amended. The Company does not intend to conduct any public offering of or for securities in the United States.


### **Contents**

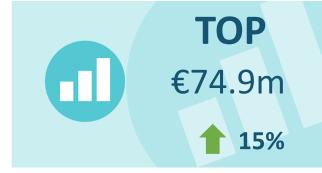
- 1. ZEAL at a Glance
- 2. Business Unit Update
  - **Lottery Betting**
  - Lottovate
  - Other Topics
- 3. Financial Update
- 4. 2018 Guidance
- 5. Appendix





### ZEAL at a Glance







- > ZEAL Group performed well, delivering strong H1 results
- ➤ The Group delivered growth in Billings (4%) and Total Operating Performance (+15%) in the first half-year
- ➤ Strong EBIT of **€16.4m** demonstrates the outstanding profitability of our business
- ZEAL's marketing strategy is paying off with 293k new customers for the Group and our partners in H1 2018.
  69% up on prior year
- ➤ Fully launched world's first experience lottery in the Netherlands



"Creating a better world of Lottery"

### **Highlights**



Top line growth of 5% in segment billings - record in new customer acquisition

Product portfolio strong - IWG and US lotteries in particular





Costs per new customer nearly halved vs 2017

Tipp24com



### What's to come








Continue to build international portfolio

Scale-testing myLotto24 in UK



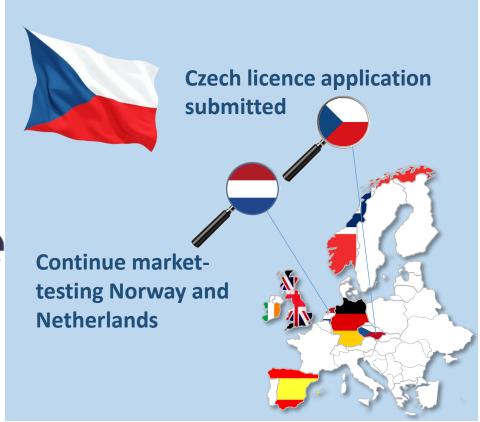


### **Highlights**





### What's to come



# Other Topics



Following the invocation of Article 50, the Company is making the necessary to minimise any impact.

Case filed with the court. First court decision is now expected in H2 2018. We remain confident that ultimately the outcome will be favourable for the Group





ZEAL Network SE General Meeting took place on 27 July 2018 in London

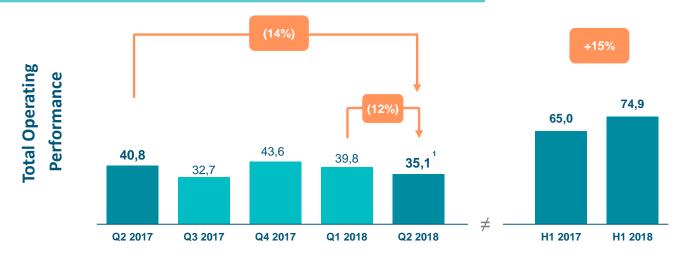
# Development of Billings in million €



- Billings continues to develop positively supported by EuroJackpot, IWG and US lottery products
  - H1 Billings of €141.9m for the Group; up 4% on previous year in spite of a 38% fall in average jackpot size between the first two quarters (Q1 2018: €111m; Q2 2018: €69m)
  - 293k new registered customers up 69% YoY

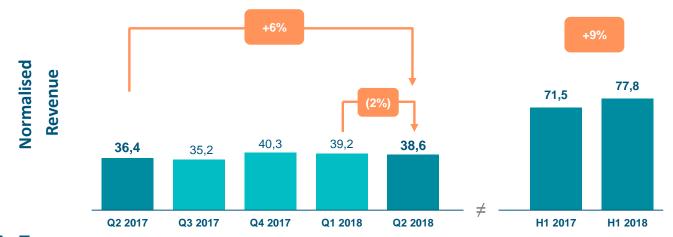


# Development of TOP and Normalised Revenue in million €



1) Negatively impacted by higher than expected prize pay-outs

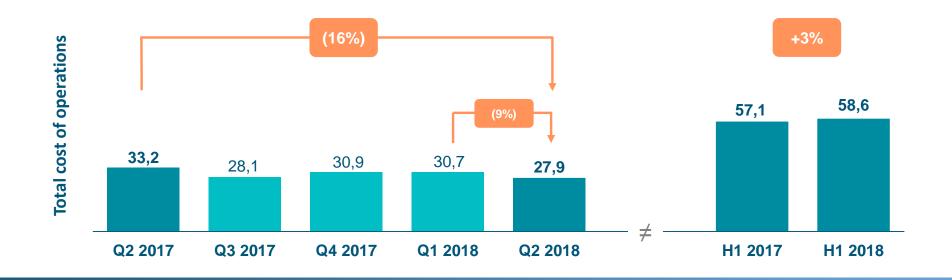
- TOP up 15% versus 2017 driven by higher billings and lower exceptional payouts
- Q2 2018 negatively impacted by a unfavourable prize pay-out statistic
- Statutory revenue up 17% versus H1 2017



- 'Normalised' Revenue in H1 2018 up
  9% versus 2017 due to more favourable product mix
- 'Normalised' Revenue down 2% versus Q1 2018

**ZEAL** "Creating a better world of Lottery"

# Development of Expenses in million €



- Expenses decreased by 9% between Q1 2018 and Q2 2018
- Increase of **3**% in H1 2018 vs 2017 is mainly driven by hedging costs (+€2.8m) and marketing investments (+0.9m) offset by various other cost positions



# Development of EBIT and *Normalised EBIT* in million €



- Strong statutory EBIT of €16.4m & 'Normalised' EBIT of €21.3m
- Net profit of **€11.5m**
- Earnings per share (EPS) up **104%** to €1.37 (H1 2017: €0.67). Effective Tax rate of 30%



# Development of Net Cash in million €



Net Cash in H1 2018 has increased by €41.9m:

- €9.9m increase in cash and short-term deposits
- €28.3m decrease in the hedging reserve due to the improvement in our hedging structure



¹ Definition of Net Cash: Cash (without pledged cash) + Short-term financial assets + Other current assets and prepaid expenses, less Trade payables, Other liabilities, Income tax liabilities and a €21.7m hedging reserve

## 2018 Guidance confirmed







Strong first half-year performance



Good results and sustained operational growth



Continued to build portfolio. World's first experience lottery launched in Netherlands. UK and Norway performing well



On track to deliver per plan for 2018



# ZEAL **Appendix**

# Consolidated Income Statement and Balance Sheet in €k

		30/06/18	30/06/17	Change in %
ent	Revenue	72,973	62,351	+17.0
e L	Total operating performance	74,946	64,976	+15.3
Income State	Total costs of operations	(58,570)	(57,077)	+2.6
	EBITDA	16,972	8,554	+91.4
	EBIT	16,376	7,899	+107.3
	Earnings before taxes	16,420	8,000	+105.3
	Profit	11,493	5,600	+105.2

		30/06/18	31/12/17	Change in %
et	Current assets	142,798	134,477	+6.2
hee	Non-current assets	7,288	6,634	+9.9
Balance SI	ASSETS	150,086	141,111	+6.4
	Current liabilities	29,961	32,730	(8.5)
	Non-current liabilities	2,375	1,765	+34.6
	Equity	117,750	106,616	+10.4
	EQUITY & LIABILITIES	150,086	141,111	+6.4



# Business Unit Segment Reporting as of 30/06/18 in €k

	Lottery betting	Lottovate	Business unit total	Normalisation adjustments	Other adjustments	Statutory total
Revenue	73,744	3,984	77,728	(4,852)	97	72,973
Other operating income	1,693	353	2,046	(74)	1	1,973
Total operating performance	75,437	4,337	79,774	(4,926)	98	74,946
EBITDA	25,949	(3,653)	22,296	(4,926)	(398)	16,972
Depreciation/amortisation	(451)	(145)	(596)	_	_	(596)
EBIT	25,498	(3,798)	21,700	(4,926	(398)	16,972
Financial result	_	-	-	-	44	44
ЕВТ	_	-	21,700	(4,926)	(354)	16,420
Income tax	_	-	-	-	(4,927)	(4,927)
Net Profit/loss	-	-	21,700	(4,926)	(5,281)	11,493



# Statutory / Normalised Revenue & EBIT in €k

Ф		H1 2018	H1 2017	Variance
enu	Statutory	72,973	62,351	10,622
e	Normalised	77,825	71,501	6,324
<u>~</u>	Variance	(4,852)	(9,150)	

		H1 2018	H1 2017	Variance
Ë	Statutory	16,376	7,899	8,477
EB	Normalised	21,302	17,658	(3,644)
	Variance	(4,926)	(9,759)	



# Lottery Betting KPI's

Billings (in €m)	Q4 2016	Q1 2017	Q2 2017	Q3 2017	Q4 2017	Q1 2018	Q2 2018
	69.9	64.1	64.0	61.7	72.4	68.3	65.5
ABPU (in €)	Q4 2016	Q1 2017	Q2 2017	Q3 2017	Q4 2017	Q1 2018	Q2 2018
	57.9	54.4	56.2	60.3	59.7	58.0	53.3
MAU (in k)	Q4 2016	Q1 2017	Q2 2017	Q3 2017	Q4 2017	Q1 2018	Q2 2018
	404	393	380	341	405	392	410



# **Financial Calendar 2018**





